

JOINT COVERS FOR EXPANSION JOINTS IN WALL AND FLOOR AREAS

FOR AGGRESSIVE MEDIA/IN HYGIENIC AREAS/ FOR REFURBISHMENT AND DRY-WALLING/AS FIELD LIMITATIONS




YOU FIRST.

MIGUA is one of Europe's leading experts in the design, manufacture and installation of expansion joint systems. MIGUA expansion joint systems serve to cover, close and seal expansion joints. Our products satisfy the most rigorous standards in quality and safety and are widely used in large-scale construction projects such as airports, train stations, industrial plants, parking structures, shopping centres and hospitals. Every day, our experienced team do their utmost to make your building project successful. We are not satisfied until you are satisfied. Because our guiding principle is: **MIGUA – you first.**

Over 600 products for one purpose: Yours.

With five brands and over 600 proven expansion joint systems, we've got the diverse structural needs of today's construction projects covered. We confront problems such as heavy traffic loads and meet exacting standards in water resistance or hygiene. Floors, walls or roofs, MIGUA offers the perfect solution for any surface. Products of the highest quality are fundamental to our business; yet our ultimate priority is always customer satisfaction. We offer you a wide range of services to make your building project successful: Starting with competent advice, followed by technical application support on site up to the complete installation service. And since we know that the requirements for expansion joints are just as individual as the buildings themselves, we gladly develop your own very special joint cover system solution based on your requirements. And that is what we call our MIGUA 360° Service.



JOINT COVERS FOR EXPANSION JOINTS

MIGUTRANS

HEAVY-DUTY ALL-METAL JOINT SOLUTIONS FOR LARGE TRAFFIC LOADS

MIGUTAN

WATERTIGHT EXPANSION JOINT SOLUTIONS

MIGUPREN

EXPANSION JOINT STRIPS TO SEAL JOINTS WITH THREE-DIMENSION-AL MOVEMENT

MIGUMAX

SEISMIC RESISTANT EXPANSION JOINT SOLUTIONS



MIGUA 360° SERVICE

TABLE OF CONTENTS

| Introducing MIGUTEC | 4-5 |
|--|-------|
| Innovations at MIGUA | 6-7 |
| Expansion joint covers according to areas of application/ alphabetically sorted | 8-9 |
| Expansion joint covers for floors | 10–24 |
| Joint covers for use with aggressive media | 25–28 |
| Joint covers for use in hygienic areas | 29–43 |
| Joint covers for refurbishment, renovation and modernisation | 44–55 |
| Joint covers for field limitations/cover joints | 56-64 |
| Joint cover connections, installation notes | 65 |
| Wall and ceiling expansion joint covers | 66–79 |
| Wall-connections, corner versions | 80-81 |
| Moulded parts – Examples | 82-83 |
| Legal notes | 83 |

WITH MIGUTEC, MIGUA OFFERS A COMPREHENSIVE RANGE OF JOINT COVERS AND SYSTEMS FOR EXPANSION JOINTS.


Our MIGUTEC range covers a wide selection of joint covers for simple applications which also have high architectural requirements. We have divided our MIGUTEC catalogue in application areas to make it easier for you to find what you are looking for.

Our floor expansion joint covers are available with a variety of inserts and in various standard colours. On request, we will manufacture a special colour according to your requirements.

Brackets are made from a high-quality aluminium alloy in order to offer you a durable expansion joint cover even with low wall thicknesses. In addition, some of our joint covers also have stainless steel brackets in order offering a solution suitable for use where they may be subject to aggressive media loads. Smooth inserts are suitable covers for the hygienic areas in hospitals, kitchens and swimming pools.

For the purpose of refurbishment, renovation and modernisation, the MIGUTEC range also contains expansion joint covers suitable for retrofitting.

Our wall and ceiling joint covers are offered with inserts, but also with a metal surface and a clip construction for simple installation.



We are here for you!

If you have any questions about our products, we would be happy to help. + 49 2058 774 0 or **info@migua.de**

Specifications regarding the load capacity

| Picto- gramm | Ŕ | ~~ ` | 6-0 | | \ |
|-----------------|------------------|-----------------|------------------------|--------------------------------|---------------------------|
| Meaning | Pedes- trians | Private cars | Lorries DIN 1072 | Forklift trucks DIN 1055 | Solid plastic tyres |

The load specifications of air-filled and solid plastic tyre trucks apply to a wheel contact patch of 200 x 200 mm.

Detailed views of the wall connections mentioned can be found on page 81.

Note regarding installation

Assembly and installation instructions are available on request. Please feel free to contact us. Alternatively, information can be downloaded from our website at **www.migua.com**





Subject to technical changes without notice

FÖRDERMITGLIED IM









MIGUARCHITECT.COM THE MODULAR PLANNING SYSTEM IN WEB PAGE FORMAT

With the website miguarchitect.com, MIGUA now offers an innovative work aid especially for architects and planners. This bespoke website was developed in the form of a working tool that contains information relevant only to planning. In addition to tender texts and BIM files, the site also offers cleverly prepared basic know-how on the subject of planning with joints.

Miguarchitect.com was awarded the German Innovation Award 2019.



SETTING NEW STANDARDS ALSO IN DESIGN

There is much more to MIGUA expansion joint covers than their high quality and impressive functionality. The newly developed 'Generation X' MIGUTRANS joint covers also meet high design standards in building architecture. The distinctive stylistic vocabulary the smooth surface design is indicative of this. This special structure ensures a harmonious appearance with the new expansion joint covers - they are all marked with an X behind the joint cover designation. Equally innovative is the beautifully designed MIGUA Befestigungsmatrix [®] (fastening matrix), which allows for a well thought-out, flexible positioning of the screws and thus easier installation.

EFFICIENT PLANNING OF JOINTS WITH BIM

MIGUA is the first expansion joint cover manufacturer in Germany to support architects and planners in the efficient planning of joints using BIM objects. And that involves everything from the early design phase to the concrete execution.

This means that even in the early planning phase (service phase 3), when hardly any exact information is available about the joint cover required in the future – such as joint width, required movement absorption and load – initial planning can be carried out very easily with a basic file, the so-called MIGUA BIM Basic. Once detailed requirements for the expansion joint cover are known (service phase 5), the planner can complete his work with the concrete BIM object without any additional effort.

BIM objects are currently available for the watertight (MIGU-TAN) and full metal joint profile systems (MIGUTRANS).





INNOVATIVE AND SUSTAINABLE SOLUTION FOR REFURBISHMENT AND MODERNISATION

With the FSRX. MIGUA has developed a joint cover that can be replaced quickly, easily and in a cost-effective manner during operation. With this replaceable full metal joint cover, only the visible, most heavily loaded part of the joint cover is unscrewed and replaced by a new one. Time-consuming dismantling and removal of the adjacent floor covering is no longer necessary with this design. Above all, the clear advantage and added value for investors here is the reduced downtime of the respective areas, in addition to the time saved and the minimised wage and material costs resulting from it.

In addition, the joint cover contributes to sustainability, as far less material is required for the renovation / modernisation with regard to the joint cover itself and the floor covering. The FSRX was honored with the German Innovation Award and was granted the European and US patent.

EXPANSION JOINTS ACCORDING TO AREAS OF APPLICATION



Expansion joint covers for floors

Aluminium brackets in conjunction with an elastic insert made of quality Synca. Inserts are available in many colours and types. The inserts are optimised for connection to carpet or plastic surfaces. Some of the expansion joint covers are available with stainless steel or brass caps. This type of joint is frequently used in screed in combination with tiles and various coverings such a carpet or plastic flooring.




Expansion joint covers for aggressive media

Stainless steel brackets made from various alloys (1.4301 and 1.4541), for various loads, combined with inserts for various movements thus ensuring good durability with regard to aggressive media. We would be happy to examine the suitability for your needs based on the type and concentration of the media used. Please contact us.



Expansion joint covers for hygienic areas

Various smooth inserts in combination with a variety of different brackets made from aluminium or stainless steel. The smooth inserts have been designed specifically for hygienic areas in hospitals, kitchens and swimming pools and are both anti-bacterial and physiologically safe.



Expansion joint covers for refurbishment, renovation and modernisation


Brackets for affixing to the surface, for subsequent installation, form the basis for this area of use. Inserts made from quality Synca. Inserts are available in many colours and types. Some expansion joint cover types are also available with inserts for connection to carpet or plastic floorings.

| Product | Page |
|-----------------|------|
| FL 21 | 10 |
| FLK 21 | 11 |
| FLT 21 | 12 |
| FV 35 | 13 |
| FK 35 | 14 |
| FT 35 | 15 |
| FV 41 | 16 |
| FP 55 / FK 55 | 17 |
| FP 55 - 4S | 18 |
| FP 55 NI (4S) | 19 |
| FP 65 | 20 |
| FP 65 NI | 21 |
| FP 85 | 22 |
| FP 105 | 23 |
| FP 55 B (NI) 4S | 24 |

| Product | Page |
|---------|------|

| Product | Page |
|-----------|------|
| FLG 21 | 29 |
| FPG 26 NI | 30 |
| FG 35 | 31 |
| FG 41 | 32 |
| FPG 55 | 33 |
| FGH 65 | 34 |
| FGH 2.0 | 35 |
| ESG 20 | 36 |
| ESG 33 | 37 |
| ESG 39 | 38 |
| ESG 60 | 39 |
| | |

| Product | Page |
|---------------|------|
| FN 20 | 40 |
| FKN 20 | 41 |
| FTN 20 | 42 |
| FN 35 | 43 |
| FKN 35 | 44 |
| FTN 35 | 45 |
| FN 41 | 46 |
| FN 50 | 47 |
| FKN 50 | 48 |
| FN 58 | 49 |
| FN 65 / FN 85 | 50 |
| FN 110 | 51 |
| FNG 20 | 52 |
| FNG 35 | 53 |
| FNG 41 | 54 |
| FNG 50 | 55 |



Expansion joint covers for field limitations/ control joints

In order to counteract tension in the upper floor, it is necessary to divide the floor into fields. Field limitations/shrinkage joints can be used to reduce these tensions. MIGUA offers expansion joint covers constructions designed specifically for this application. They meet both the optical and functional requirements of the task.



Wall and ceiling joints

MIGUA expansion joint covers for walls and ceilings include a variety of different covers for areas with plaster, tiles, dry-wall, cement, suspended ceilings and facades. Some of the covers are made up of aluminium brackets with elastic inserts. In addition, MIGUA also offers further joints with metal, plastic or Snyca covers.

EXPANSION JOINTS IN ALPHABETICAL ORDER

| Product | Page |
|--|----------------------|
| CP 50/25 D 12 / DE 12 D 15 / DE 15 D 20 / DE 20 DF 35 / DF 41 / DF 50 / DF ES 20 ES 33 ES 60 ESF 10 AL ESF 10 AL ESF 10 AL ESF 22 NI ESF 27 AL ESF 27 AL ESF 27 AL ESF 27 AL ESF 27 AL ESF 20 ESG 20 ESG 33 ESG 32 ESG 40 FA 12 FA 25 / FAE 25 FB 20 FG 35 FG 41 FG 42.0 FG 45 FK 35 FK 35 FK 35 FK 35 FK 50 FL 21 FL 21 | 79 66 67 68 |

| Product | Page |
|-------------|------|
| ESF-L9AL | 56 |
| ESF-U 10 AL | 57 |
| ESF-L 10 ES | 58 |
| ESF-U 10 ES | 59 |
| ESF 10 AL | 60 |
| ESF 16 AL | 61 |
| ESF 22 NI | 62 |
| ESF 27 AL | 63 |
| ESF 37 AL | 64 |

| Product | Page |
|-------------------------------|------|
| D 12 / DE 12 | 66 |
| D 15 / DE 15 | 67 |
| D 20 / DE 20 | 68 |
| FA 25 / FAE 25 | 69 |
| FA 12 | 70 |
| DF 35 / DF 41 / DF 50 / DF 58 | 71 |
| WP 255/22 | 72 |
| WPK 50 / WPK 100 | 73 |
| WJC | 74 |
| KF 55 | 75 |
| KF 250 / KFE 250 | 76 |
| KF 250 | 77 |
| FB 20 | 78 |
| CP 50/25 | 79 |

JOINT COVERS FOR EXPANSION JOINTS



| Expansion joint cover | Joint width Total movement | | Visible width | Total width | Joint height | Load bearing capacity* |
|-----------------------|-----------------------------|-------------------------------|------------------------------|------------------------------|------------------|---------------------------|
| | <mark>bf max</mark> [mm] | ∆b_f [mm] | b_s [mm] | b_t [mm] | h [mm] | (kN] |
| FL 21/20 | 20 | 5 (+3/-2) | 21 | 80 | 20 | 30 |
| FL 21/35 | 20 | 5 (+3/-2) | 21 | 107 | 35 | 30 |
| FL 21/50 | 20 | 5 (+3/-2) | 21 | 107 | 50 | 30 |

* no continuous use

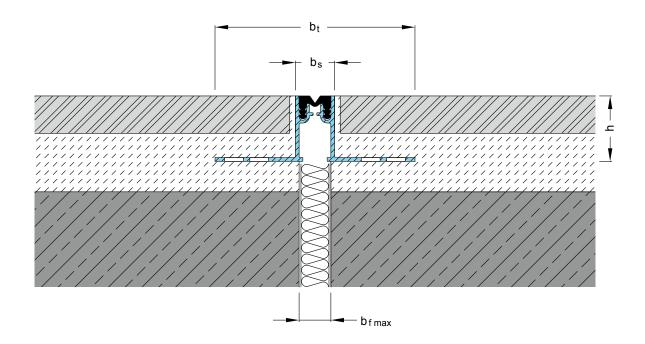
All information on load bearing capacity does only apply to non-floating floors.

For installation in asphalt, please ask for our technical advice.


The expansions joint cover with the height of 20 mm has larger punched holes and is not suitable for dowelling.

Production length: 4 m

Standard colours: black, grey



JOINT COVERS FOR EXPANSION JOINTS



Flexible high quality elastomeric insert

Hard wearing, temperature resistant (-30°C to +120°C), replaceable



3

1

Multi directional movement

Quick and easy installation

Solid, but light aluminium brackets for quick installation in floorings with PVC or linoleum coverings (insert with 3 mm upstand, weldable with PVC)



MultiHole mounting bracket

for secure fixing

| Expansion joint cover | Joint width | Total movement | Visible width | Total width | Joint height | for coverings | Load bearing capacity* |
|-----------------------|-----------------------------|-------------------------------|------------------------------|------------------------------|------------------|--------------------------|---------------------------|
| | <mark>bf max</mark> [mm] | Δb_f [mm] | b_s [mm] | b_t [mm] | h [mm] | thickness [mm] | [kN] |
| FLK 21/20 | 20 | 5 (+3/-2) | 17 | 80 | 20 | 3 | 30 |
| FLK 21/35 | 20 | 5 (+3/-2) | 17 | 107 | 35 | 3 | 30 |
| FLK 21/50 | 20 | 5 (+3/-2) | 17 | 107 | 50 | 3 | 30 |

* no continuous use

All info on load capacities aply to doweled, not to floating installation.

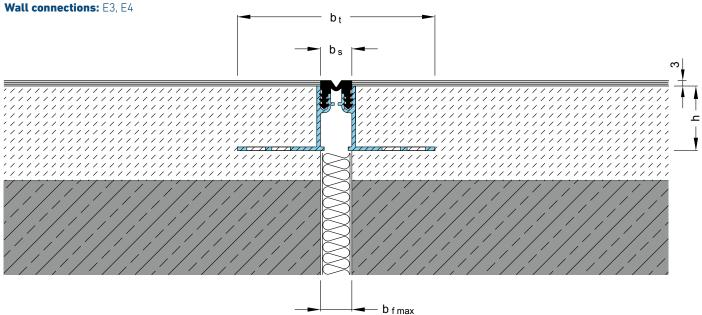
For installation in asphalt, please ask for our technical advice.

Expansion joint covers of series FLK 21 are supplied with flush mounted distance insert of FL 21. The top edge of the aluminium joint cover can be used as a screeding guide. The distance insert protects the expansion joint cover until covering is laid. This method avoids damage of joint cover caused by site traffic.


The expansions joint cover with the height of 20 mm has larger punched holes and is not suitable for dowelling.

Production length: 4 m

Standard colour: grey



JOINT COVERS FOR EXPANSION JOINTS



Flexible high quality elastomeric insert

Hard wearing, temperature resistant (-30°C to +120°C), replaceable



3

1

Multi directional movement

Quick and easy installation

Solid, but light aluminium brackets for quick installation in floorings with carpet or rubber coverings (insert with 5 mm upstand, weldable)



MultiHole mounting bracket

for secure fixing

| Expansion joint cover | Joint width | Total movement | Visible width | Total width | Joint height | for coverings | Load bearing capacity* |
|-----------------------|-----------------------|-------------------------------|--------------------|------------------------------|------------------|--------------------------|---------------------------|
| | bf max [mm] | Δb_f [mm] | b s [mm] | b_t [mm] | h [mm] | thickness [mm] | • • [kN] |
| FLT 21/20 | 20 | 5 (+3/-2) | 17 | 80 | 20 | 5 | 30 |
| FLT 21/35 | 20 | 5 (+3/-2) | 17 | 107 | 35 | 5 | 30 |
| FLT 21/50 | 20 | 5 (+3/-2) | 17 | 107 | 50 | 5 | 30 |

* no continuous use

All information on load bearing capacity does only apply to non-floating floors.

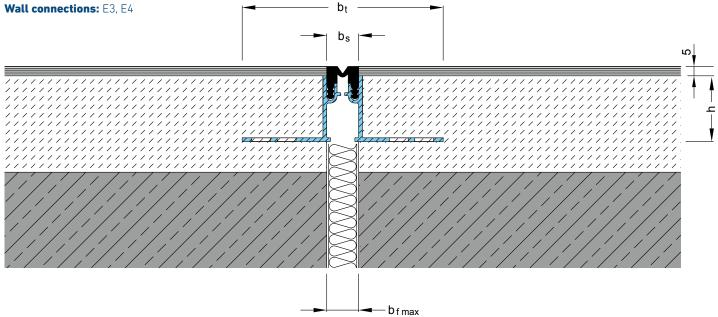
For installation in asphalt, please ask for our technical advice.


Expansion joint covers of series FLT 21 are supplied with flush mounted distance insert of FL 21. The top edge of the aluminium joint cover can be used as a screeding guide. The distance insert protects the joint cover until covering is laid. This method avoids damage caused by site traffic.

The expansions joint cover with the height of 20 mm has larger punched holes and is not suitable for dowelling.

Production length: 4 m

Standard colours: black, grey





Flexible high quality elastomeric insert Hard wearing, temperature resistant (-30°C to +120°C), replaceable



Multi directional movement

Quick and easy installation Solid, but light aluminium brackets for quick installation in screed or tiled floorings



for secure fixing

Flexible adaptation to site conditions Available with adjustable installation height

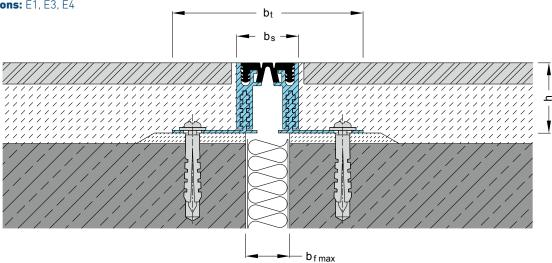
| Expansion joint cover | Joint width | Total movement | Visible width | Total width | Joint height | Load bearing capacity* | Load bearing capacity* |
|-----------------------|-----------------------------|---------------------|------------------------------|-------------|------------------|---------------------------|---------------------------|
| | <mark>bf max</mark> [mm] | Δb f [mm] | b_s [mm] | bt [mm] | h (mm) | (kN) | 6-0 [kN] |
| FV 35/15 | 30 | 10 (±5) | 35 | 108 | 15 | 30 | 30 |
| FV 35/20 | 30 | 10 (±5) | 35 | 108 | 20 | 30 | 30 |
| FV 35/25 | 30 | 10 (±5) | 35 | 108 | 25 | 30 | 30 |
| FV 35/35 | 30 | 10 (±5) | 35 | 125 | 35 | 30 | 30 |
| FV 35/50 | 30 | 10 (±5) | 35 | 125 | 50 | 30 | 30 |
| FV 35/4055 | 30 | 10 (±5) | 35 | 108 | 40, 45, 50, 55 | 30 | 30 |
| FV 35/6075 | 30 | 10 (±5) | 35 | 108 | 60, 65, 70, 75 | 30 | 30 |
| FV 35/7590 | 30 | 10 (±5) | 35 | 108 | 75, 80, 85, 90 | 30 | 30 |
| FV 35/90105 | 30 | 10 (±5) | 35 | 108 | 90, 95, 100, 105 | 30 | 30 |


* no continuous use

All info on load capacities aply to doweled, not to floating installation. For installation in asphalt, please ask for our technical advice.

Production length: 4 m

Standard colours: black, grey, beige, brown Wall connections: E1, E3, E4





Flexible high quality elastomeric insert

Hard wearing, temperature resistant (-30°C to +120°C), replaceable



1

Multi directional movement

Quick and easy installation

Solid, but light aluminium brackets for quick installation in floorings with PVC or linoleum coverings (insert with 3 mm upstand, weldable with PVC)



MultiHole mounting bracket

for secure fixing

Flexible adaptation to site conditions Available with adjustable installation height

| Expansion joint cover | Joint width | Total mo- vement | Visible width | Total width | Joint height | for coverings | Load bearing capacity* | Load bearing capacity* |
|-----------------------|-----------------------------|---------------------|------------------------------|-------------|------------------|-------------------|---------------------------|---------------------------|
| | <mark>bf max</mark> [mm] | Δb f [mm] | b_s [mm] | bt [mm] | h [mm] | thickness [mm] | (kN) | (kN) |
| FK 35/15 | 30 | 10 (±5) | 30 | 108 | 15 | 3 | 30 | 30 |
| FK 35/20 | 30 | 10 (±5) | 30 | 108 | 20 | 3 | 30 | 30 |
| FK 35/25 | 30 | 10 (±5) | 30 | 108 | 25 | 3 | 30 | 30 |
| FK 35/35 | 30 | 10 (±5) | 30 | 125 | 35 | 3 | 30 | 30 |
| FK 35/50 | 30 | 10 (±5) | 30 | 125 | 50 | 3 | 30 | 30 |
| FK 35/4055 | 30 | 10 (±5) | 30 | 108 | 40, 45, 50, 55 | 3 | 30 | 30 |
| FK 35/6075 | 30 | 10 (±5) | 30 | 108 | 60, 65, 70, 75 | 3 | 30 | 30 |
| FK 35/7590 | 30 | 10 (±5) | 30 | 108 | 75, 80, 85, 90 | 3 | 30 | 30 |
| FK 35/90105 | 30 | 10 (±5) | 30 | 108 | 90, 95, 100, 105 | 3 | 30 | 30 |

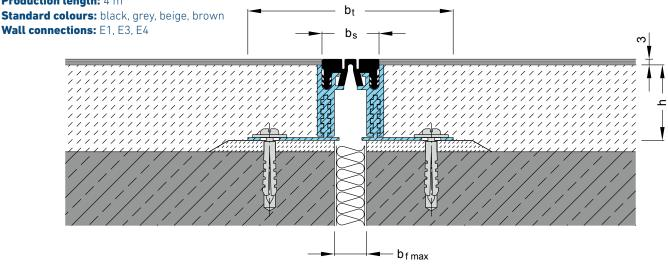
* no continuous use

All info on load capacities aply to doweled, not to floating installation.

For installation in asphalt, please ask for our technical advice.

Expansion joints covers of series FT 35 are supplied with flush mounted distance insert of FV 35. The top edge of the aluminium joint can be used as a screeding guide. The distance insert protects the expansion joint covers until covering is laid. This method avoids damage of profile caused by site traffic.







0

2

Flexible high quality elastomeric insert Hard wearing, temperature resistant (-30°C to +120°C), replaceable

Quick and easy installation Solid, but light aluminium brackets for quick installation in floorings with PVC or linoleum coverings (insert with 3 mm upstand, weldable)



Multi directional movement

MultiHole mounting bracket for secure fixing

Flexible adaptation to site conditions Available with adjustable installation height

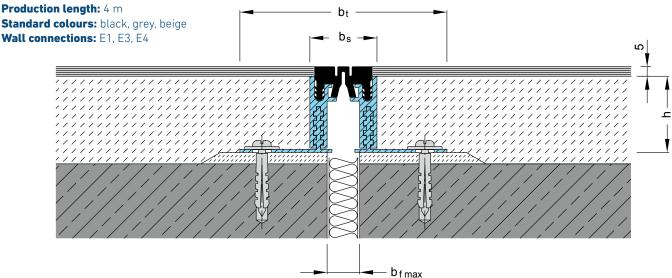
| Expansion joint cover | Joint width | Total mo- vement | Visible width | Total width | Joint height | for coverings | Load bearing capacity* | Load bearing capacity* |
|-----------------------|-----------------------------|---------------------|------------------------------|-------------|------------------|--------------------------|---------------------------|---------------------------|
| | <mark>bf max</mark> [mm] | Δbf [mm] | b_s [mm] | bt [mm] | h [mm] | thickness [mm] | (kN) | (kN) |
| FT 35/15 | 30 | 10 (±5) | 30 | 108 | 15 | 5 | 30 | 30 |
| FT 35/20 | 30 | 10 (±5) | 30 | 108 | 20 | 5 | 30 | 30 |
| FT 35/25 | 30 | 10 (±5) | 30 | 108 | 25 | 5 | 30 | 30 |
| FT 35/35 | 30 | 10 (±5) | 30 | 125 | 35 | 5 | 30 | 30 |
| FT 35/50 | 30 | 10 (±5) | 30 | 125 | 50 | 5 | 30 | 30 |
| FT 35/4055 | 30 | 10 (±5) | 30 | 108 | 40, 45, 50, 55 | 5 | 30 | 30 |
| FT 35/6075 | 30 | 10 (±5) | 30 | 108 | 60, 65, 70, 75 | 5 | 30 | 30 |
| FT 35/7590 | 30 | 10 (±5) | 30 | 108 | 75, 80, 85, 90 | 5 | 30 | 30 |
| FT 35/90105 | 30 | 10 (±5) | 30 | 108 | 90, 95, 100, 105 | 5 | 30 | 30 |

* no continuous use

All info on load capacities aply to doweled, not to floating installation.

For installation in asphalt, please ask for our technical advice.

Expansion joint covers of series FT 35 are supplied with flush mounted distance insert of FV 35. The top edge of the aluminium joint cover can be used as a screeding guide. The distance insert protects the joint cover until covering is laid. This method avoids damage caused by site traffic.





Flexible high quality elastomeric insert Hard wearing, temperature resistant (-30°C to +120°C), replaceable

Multi directional movement

Quick and easy installation Solid, but light aluminium brackets for quick installation in screed or tiled floorings

Flexible adaptation to site conditions Available with adjustable installation height

for secure fixing

| Expansion joint cover | Joint width | Total movement | Visible width | Total width | Joint height | Load bearing capacity* | Load bearing capacity* |
|-----------------------|--------------------|-----------------|----------------|-------------|------------------|---------------------------|---------------------------|
| | b _{f max} | Δb _f | b _s | bt | h | ~~ | 6-0 |
| | [mm] | [mm] | [mm] | [mm] | [mm] | [kN] | [kN] |
| FV 41/15 | 35 | 14 (±7) | 41 | 114 | 15 | 30 | 30 |
| FV 41/20 | 35 | 14 (±7) | 41 | 114 | 20 | 30 | 30 |
| FV 41/25 | 35 | 14 (±7) | 41 | 114 | 25 | 30 | 30 |
| FV 41/35 | 35 | 14 (±7) | 41 | 131 | 35 | 30 | 30 |
| FV 41/50 | 35 | 14 (±7) | 41 | 131 | 50 | 30 | 30 |
| FV 41/4055 | 35 | 14 (±7) | 41 | 114 | 40, 45, 50, 55 | 30 | 30 |
| FV 41/6075 | 35 | 14 (±7) | 41 | 114 | 60, 65, 70, 75 | 30 | 30 |
| FV 41/7590 | 35 | 14 (±7) | 41 | 114 | 75, 80, 85, 90 | 30 | 30 |
| FV 41/90105 | 35 | 14 (±7) | 41 | 114 | 90, 95, 100, 105 | 30 | 30 |

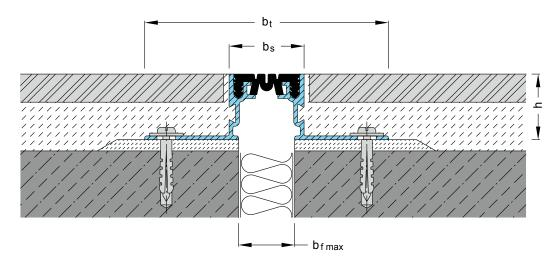
* no continuous use

All info on load capacities aply to doweled, not to floating installation.

For installation in asphalt, please ask for our technical advice.

Production length: 4 m

Standard colours: black, grey, beige Wall connections: E1, E3, E4



JOINT COVERS FOR EXPANSION JOINTS



| Expansion joint cover | Joint width | Total movement | Visible width | Total width | Joint height | Load bearing capacity | Load bearing capacity* |
|-----------------------|----------------------------------|---------------------|------------------------|-------------|------------------|--------------------------|---------------------------|
| | | | | | | ~~ | ~~ |
| | ^bf max [mm] | Δb f [mm] | b _s [mm] | bt [mm] | h [mm] | [kN] | [kN] |
| FP 55/20 | 50 | 16 (±8) | 55 | 150 | 20 | 30 | 300 |
| FP 55/25 | 50 | 16 (±8) | 55 | 150 | 25 | 30 | 300 |
| FP 55/35 | 50 | 16 (±8) | 55 | 150 | 35 | 30 | 300 |
| FP 55/50 | 50 | 16 (±8) | 55 | 150 | 50 | 30 | 300 |
| FP 55/75 | 50 | 16 (±8) | 55 | 150 | 75 | 30 | 300 |

* no continuous use

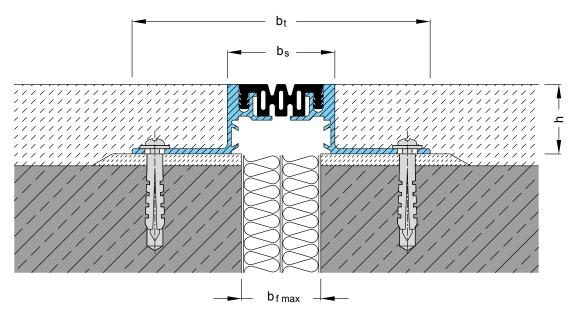
For installation in asphalt, please ask for our technical advice.

FP 55 expansion joints are also available with a 3 mm upstand of the insert as FK 55 joints.


Larger installation heights on request.

Production length: 4 m

Standard colours FP 55: black, grey, beige Standard colours FK 55: black, grey Wall connections: E1, E3, E4







Flexible high quality elastomeric insert Hard wearing, temperature resistant (-30°C to +120°C), replaceable



Multi directional movement



Quick and easy installation Positive connection of production lengths by means of connection pieces

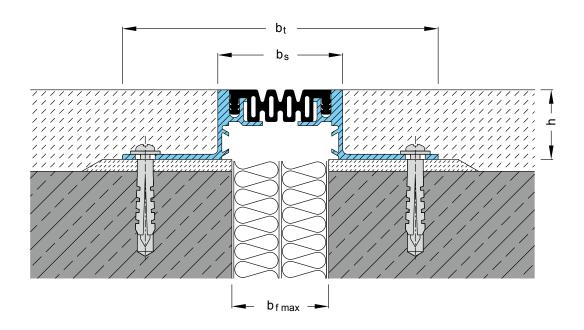


for secure fixing

| Expansion joint cover | Joint width | Total movement | Visible width | Total width | Joint height | Load bearing capacity | Load bearing capacity* |
|-----------------------|----------------------------------|---------------------|------------------------|-------------------|------------------|--------------------------|---------------------------|
| | | | | | | ~~ | ~~ |
| | ^bf max [mm] | ∆b f [mm] | b _s [mm] | bt [mm] | h [mm] | [kN] | [kN] |
| FP 55/20 4S | 58 | 22 (±11) | 63 | 158 | 20 | 30 | 300 |
| FP 55/25 4S | 58 | 22 (±11) | 63 | 158 | 25 | 30 | 300 |
| FP 55/35 4S | 58 | 22 (±11) | 63 | 158 | 35 | 30 | 300 |
| FP 55/50 4S | 58 | 22 (±11) | 63 | 158 | 50 | 30 | 300 |
| FP 55/75 4S | 58 | 22 (±11) | 63 | 158 | 75 | 30 | 300 |

* no continuous use

For installation in asphalt, please ask for our technical advice. Larger installation heights on request. Production length: 4 m Standard colours: black, grey, beige Wall connections: E1, E3, E4

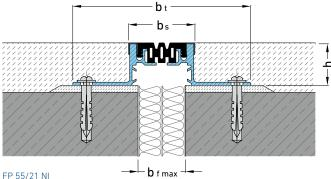


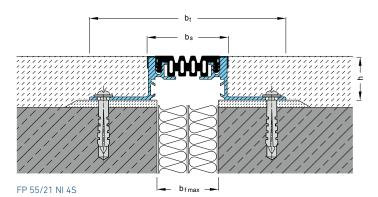


| Expansion joint cover | Joint width | Total movement | Visible width | Total width | Joint height | Load bearing capacity | Load bearing capacity* |
|-----------------------|-----------------------------|---------------------|------------------------------|------------------------------|--------------|--------------------------|---------------------------|
| | <mark>bf max</mark> [mm] | ∆b f [mm] | b_s [mm] | b_t [mm] | h [mm] | (kN] | (kN) |
| FP 55/21 NI | 50 | 16 (±8) | 57 | 150 | 21 | 30 | 300 |
| FP 55/26 NI | 50 | 16 (±8) | 57 | 150 | 26 | 30 | 300 |
| FP 55/36 NI | 50 | 16 (±8) | 57 | 150 | 36 | 30 | 300 |
| FP 55/51 NI | 50 | 16 (±8) | 57 | 150 | 51 | 30 | 300 |
| FP 55/76 NI | 50 | 16 (±8) | 57 | 150 | 76 | 30 | 300 |
| FP 55/21 NI 4S | 58 | 22 (±11) | 65 | 158 | 21 | 30 | 300 |
| FP 55/26 NI 4S | 58 | 22 (±11) | 65 | 158 | 26 | 30 | 300 |
| FP 55/36 NI 4S | 58 | 22 (±11) | 65 | 158 | 36 | 30 | 300 |
| FP 55/51 NI 4S | 58 | 22 (±11) | 65 | 158 | 51 | 30 | 300 |
| FP 55/76 NI 4S | 58 | 22 (±11) | 65 | 158 | 76 | 30 | 300 |

* no continuous use

For installation in asphalt, please ask for our technical advice. Larger installation heights on request. Production length: 4 m Standard colours: black, grey Wall connections: E1, E3, E4





FP 55/21 NI

1
Flexible Hard weareplacea
2
3
Multi dir
3
Multi dir
4
High loa Solid alu
5
Ouick an Positive oconnection

Flexible high quality elastomeric insert Hard wearing, temperature resistant (-30°C to +120°C), replaceable

Insert and horizontal support plates replaceable with series FP 85 and FP 105

Multi directional movement

High load capacity due to sturdy construction Solid aluminium brackets

Quick and easy installation

Positive connection of production lengths by means of connection pieces

| Expansion joint cover | Joint width | Total movement | Visible width | Total width | Joint height | Load bearing capacity | Load bearing capacity* |
|-----------------------|-----------------------------------|---------------------|------------------------------|-------------------|------------------|--------------------------|---------------------------|
| | | | | | | ~~ | 6-0 |
| | b_{f max [mm]} | Δb f [mm] | b_s [mm] | bt [mm] | h [mm] | [kN] | [kN] |
| FP 65/20 | 55 | 22 (±11) | 65 | 205 | 20 | 30 | 300 |
| FP 65/30 | 55 | 22 (±11) | 65 | 205 | 30 | 30 | 300 |
| FP 65/50 | 55 | 22 (±11) | 65 | 205 | 50 | 30 | 300 |

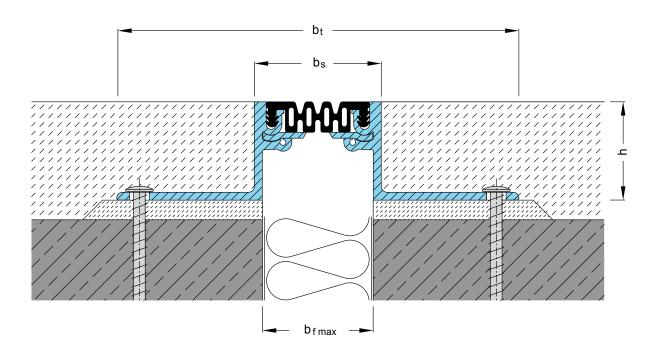
* no continuous use

All information on load bearing capacity does only apply to non-floating floors.

For installation in asphalt, please ask for our technical advice.

Production length: 4 m

Standard colours: black, grey, beige **Wall connections:** E3, E4



JOINT COVERS FOR EXPANSION JOINTS



| Expansion joint cover | Joint width | Total movement | Visible width | Total width | Joint height | Load bearing capacity | Load bearing capacity* |
|-----------------------|-----------------------------|---------------------|------------------------------|------------------------------|------------------|--------------------------|---------------------------|
| | | | | | | ~~ | ~ ~ |
| | <mark>bf max</mark> [mm] | Δb f [mm] | b_s [mm] | b_t [mm] | h [mm] | [kN] | [kN] |
| FP 65/21 NI | 55 | 22 (±11) | 67 | 205 | 21 | 30 | 300 |
| FP 65/31 NI | 55 | 22 (±11) | 67 | 205 | 31 | 30 | 300 |
| FP 65/51 NI | 55 | 22 (±11) | 67 | 205 | 51 | 30 | 300 |

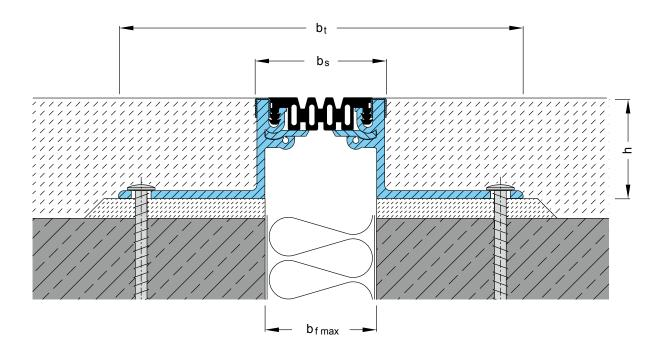
* no continuous use

All information on load bearing capacity does only apply to non-floating floors.


For installation in asphalt, please ask for our technical advice.

Production length: 4 m

Standard colours: black, grey



JOINT COVERS FOR EXPANSION JOINTS



Flexible high quality elastomeric insert Hard wearing, temperature resistant (-30°C to +120°C), replaceable

Insert and horizontal support plates replaceable with series FP 65 and FP 105



High load capacity due to sturdy construction

Solid aluminium bracketsQuick and easy installati

Quick and easy installation Positive connection of production lengths by means of connection pieces

| Expansion joint cover | Joint width | Total movement | Visible width | Total width | Joint height | Load bearing capacity | Load bearing capacity* |
|-----------------------|-----------------------------------|---------------------|------------------------------|------------------------------|------------------|--------------------------|---------------------------|
| | | | | | | ~~ | ~ ~ |
| | b_{f max [mm]} | ∆b f [mm] | b_s [mm] | b_t [mm] | h [mm] | [kN] | [kN] |
| FP 85/20 | 75 | 30 (±15) | 82 | 222 | 20 | 30 | 300 |
| FP 85/30 | 75 | 30 (±15) | 82 | 222 | 30 | 30 | 300 |
| FP 85/50 | 75 | 30 (±15) | 82 | 222 | 50 | 30 | 300 |

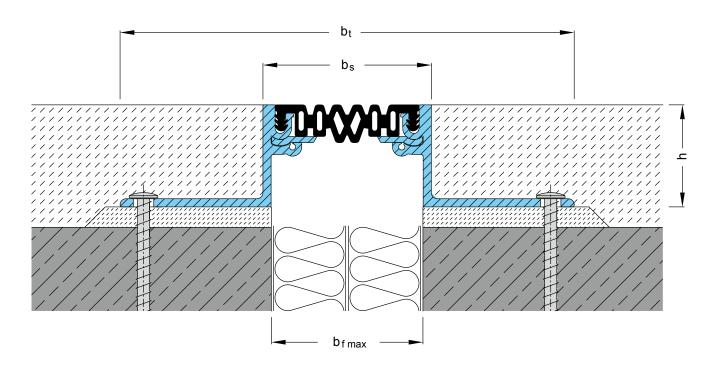
* no continuous use

For installation in asphalt, please ask for our technical advice. Larger installation heights on request.


Production length: 4 m

Standard colours: black, grey, beige Wall connections: E3, E4

wall connections. E5, E4



JOINT COVERS FOR EXPANSION JOINTS



Flexible high quality elastomeric insert Hard wearing, temperature resistant (-30°C to +120°C), replaceable



Multi directional movement



5 Quick and easy installation Positive connection of production lengths by means of connection pieces

| Expansion joint cover | Joint width | Total movement | Visible width | Total width | Joint height | Load bearing capacity | Load bearing capacity* |
|-----------------------|--|---------------------|------------------------------|--------------------|------------------|--------------------------|---------------------------|
| | | | | | | ~~ | 6-0 |
| | <mark>b_{f max}</mark> [mm] | Δb f [mm] | b_s [mm] | b ŧ [mm] | h [mm] | [kN] | [kN] |
| FP 105/20 | 100 | 40 (±20) | 109 | 248 | 20 | 30 | 300 |
| FP 105/30 | 100 | 40 (±20) | 109 | 248 | 30 | 30 | 300 |
| FP 105/50 | 100 | 40 (±20) | 109 | 248 | 50 | 30 | 300 |

1

2

3

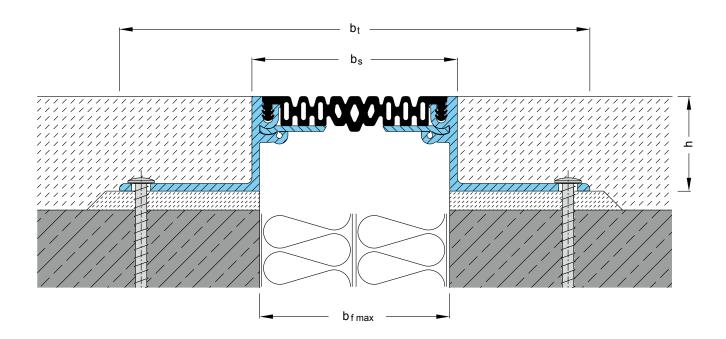
4

* no continuous use

For installation in asphalt, please ask for our technical advice. Larger installation heights on request.

Production length: 4 m

Standard colours: black, grey, beige **Wall connections:** E3, E4



FP 55 B (NI) 4S

FOR FLUSH INSTALLATION IN CONCRETE FLOORS VARIANTE MIT ABDECKKAPPEN AUS EDELSTAHL

MIGUTEC

JOINT COVERS FOR EXPANSION JOINTS



Flexible high quality elastomeric insert Hard wearing, temperature resistant (-30°C to +120°C), replaceable

Designed for where additional layers of concrete are being cast to strengthen existing slabs

Slideable anchor rods for adjustable welding to the reinforcement

Multi directional movement

High load capacity due to sturdy construction Solid aluminium brackets, also available with stainless steel covers

Quick and easy installation Positive connection of production lengths by means of connection pieces

| Expansion joint cover | Joint width | Total movement | Visible width | Total width | Joint height | Load bearing capacity | Load bearing capacity* |
|-----------------------|----------------------------------|---------------------|------------------------|-------------|------------------|--------------------------|---------------------------|
| | | | | | | ~~ | 6-0 |
| | ^bf max [mm] | Δb f [mm] | b _s [mm] | bt [mm] | h [mm] | [kN] | [kN] |
| FP 55 B 4S | 57 | 22 (±11) | 65 | 298 | 55 | 30 | 300 |
| FP 55 B NI 4S | 57 | 22 (±11) | 65 | 298 | 56 | 30 | 300 |

1

2

3

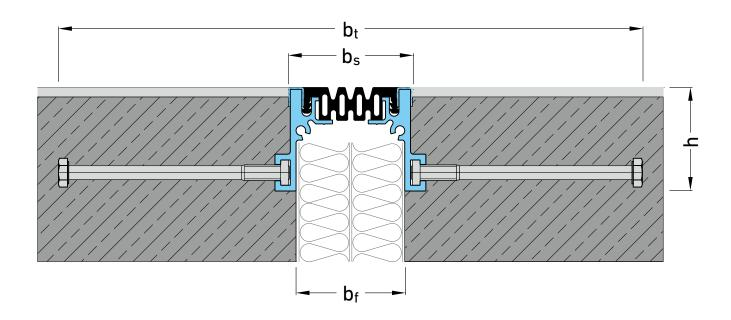
4

5


* no continuous use

Production length: 4 m

Visible surface also available in stainless steel. Version FP 55 B NI 4S. Standard colours: black, grey Wall connections: E1, E3, E4



JOINT COVERS FOR EXPANSION JOINTS



Flexible high quality elastomeric insert Hard wearing, temperature resistant (-30°C to +120°C), replaceable

Solid stainless steel brackets Resistant to aggressive media (e.g. sea water)



1

2

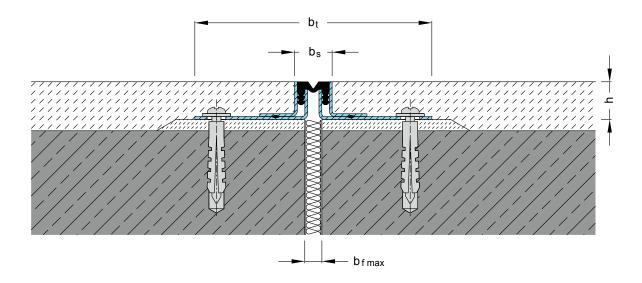
Multi directional movement



| Expansion joint cover | Joint width | Total movement | Visible width | Total width | Joint height | Load bearing capacity* | Load bearing capacity* |
|-----------------------|-----------------------|--------------------|------------------------|-------------|------------------|---------------------------|---------------------------|
| | bf max [mm] | Δbf [mm] | b _s [mm] | bt [mm] | h [mm] | (kN) | (kN) |
| ES 20/20 | 20 | 5 (+3/-2) | 20 | 126 | 20 | 30 | 30 |
| ES 20/35 | 20 | 5 (+3/-2) | 20 | 95 | 35 | 30 | 30 |
| ES 20/40 | 20 | 5 (+3/-2) | 20 | 95 | 40 | 30 | 30 |
| ES 20/50 | 20 | 5 (+3/-2) | 20 | 95 | 50 | 30 | 30 |

* no continuous use

All info on load capacities aply to doweled, not to floating installation. For installation in asphalt, please ask for our technical advice. Larger installation heights on request. **Material:** 1.4301 (alloy 304) **Production length:** 3 m (ES 20/20: 2 m) **Standard colours:** black, grey **Stainless steel:** mill finish **Wall connections:** E1, E3, E4



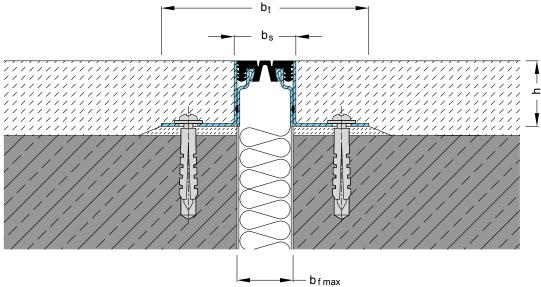
JOINT COVERS FOR EXPANSION JOINTS



| Expansion joint cover | Joint width | Total movement | Visible width | Total width | Joint height | Load bearing capacity* | Load bearing capacity* |
|-----------------------|-----------------------|--------------------|-------------------|-------------|------------------|---------------------------|---------------------------|
| | bf max [mm] | ∆bf [mm] | bs [mm] | bt [mm] | h [mm] | (kN] | (kN) |
| ES 33/15 | 30 | 10 (±5) | 33 | 139 | 15 | 30 | 30 |
| ES 33/35 | 30 | 10 (±5) | 33 | 108 | 35 | 30 | 30 |
| ES 33/40 | 30 | 10 (±5) | 33 | 108 | 40 | 30 | 30 |
| ES 33/50 | 30 | 10 (±5) | 33 | 108 | 50 | 30 | 30 |

* no continuous use

All info on load capacities aply to doweled, not to floating installation. For installation in asphalt, please ask for our technical advice. Larger installation heights on request. Material: 1.4301 (alloy 304) Production length: 3 m (ES 33/15: 2 m) Standard colours: black, grey, beige, brown Stainless steel: mill finish Wall connections: E3, E4



JOINT COVERS FOR EXPANSION JOINTS



| Expansion joint cover | Joint width | Total movement | Visible width | Total width | Joint height | Load bearing capacity* | Load bearing capacity* |
|-----------------------|-----------------------|--------------------|------------------------|-------------|------------------|---------------------------|---------------------------|
| | bf max [mm] | ∆bf [mm] | b _s [mm] | bt [mm] | h [mm] | (kN) | (kn) |
| ES 39/15 | 35 | 14 (±7) | 39 | 145 | 15 | 30 | 30 |
| ES 39/35 | 35 | 14 (±7) | 39 | 114 | 35 | 30 | 30 |
| ES 39/40 | 35 | 14 (±7) | 39 | 114 | 40 | 30 | 30 |
| ES 39/50 | 35 | 14 (±7) | 39 | 114 | 50 | 30 | 30 |

* no continuous use

All information on load bearing capacity does only apply to non-floating floors.

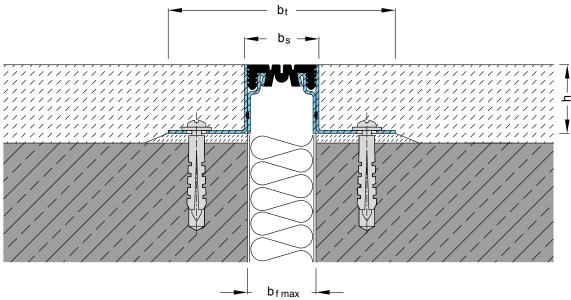
For installation in asphalt, please ask for our technical advice.

Larger installation heights on request.


Material: 1.4301 (alloy 304)

Production length: 3 m (ES 39/15: 2 m) Standard colours: black, grey, beige

Stainless steel: mill finish



JOINT COVERS FOR EXPANSION JOINTS



| Expansion joint cover | Joint width | Total movement | Visible width | Total width | Joint height | Load bearing capacity* | Load bearing capacity |
|--------------------------|-----------------------------|---------------------|------------------------------|------------------------------|------------------|---------------------------|--------------------------|
| | <mark>bf max</mark> [mm] | ∆b f [mm] | b_s [mm] | b_t [mm] | h [mm] | 6-0 [kN] | 0 00 [kN] |
| ES 60/19 | 40 | 16 (+10/-6) | 60 | 160 | 19 | 90 | 35 |
| ES 60/35 | 50 | 16 (+10/-6) | 60 | 152 | 35 | 90 | 35 |

* no continuous use

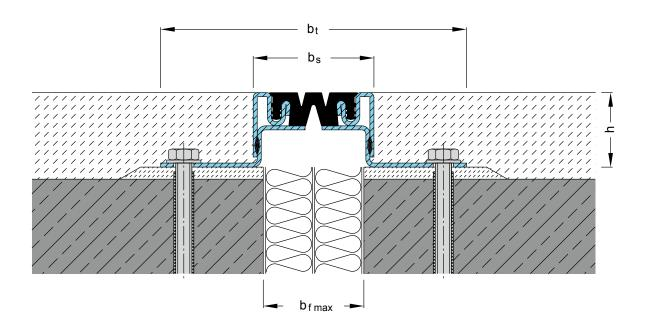
Larger installation heights on request.


Expansion joint covers from height 35 mm are supplied with a single-hole row and pre-drilled fixing holes.

Material: 1.4401 (alloy 316)

Production length: 4 m

Standard colours: black, grey Stainless steel: mill finish





Flexible high quality elastomeric insert Hard wearing, temperature resistant (-30°C to +120°C),

Smooth visible surface for easy cleaning Antibacterial and physiologically safe

Quick and easy installation Solid, but light aluminium brackets for quick installation in screed or tiled floorings

MultiHole mounting bracket

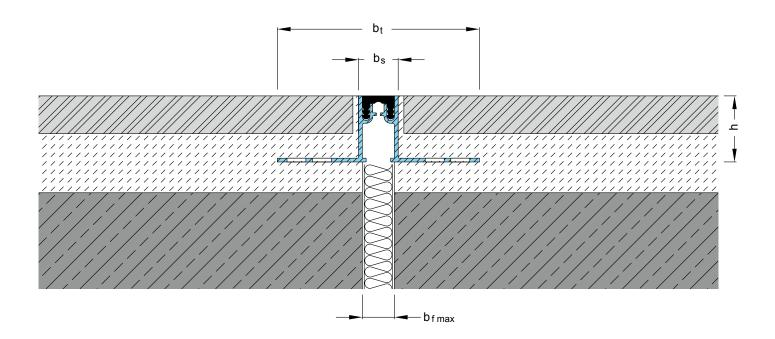
| Expansion joint cover | Joint width | Total movement Visible width | | Total width | Joint height | Load bearing capacity* |
|-----------------------|-----------------------|------------------------------|-------------------|-------------------|------------------|---------------------------|
| | | | | | | ~ ~ |
| | bf max [mm] | ∆bf [mm] | bs [mm] | bt [mm] | h [mm] | [kN] |
| FLG 21/20 | 20 | 2 (±1) | 21 | 107 | 20 | 30 |
| FLG 21/35 | 20 | 2 (±1) | 21 | 111 | 35 | 30 |
| FLG 21/50 | 20 | 2 (±1) | 21 | 111 | 50 | 30 |

* no continuous use

All information on load bearing capacity does only apply to non-floating floors.

For installation in asphalt, please ask for our technical advice.

Standard colours: black, grey



FPG 26 NI

FOR FLOORS WITH HYGIENIC REQUIREMENTS, WITH CAPPINGS MADE OF STAINLESS STEEL

MIGUTEC

JOINT COVERS FOR EXPANSION JOINTS

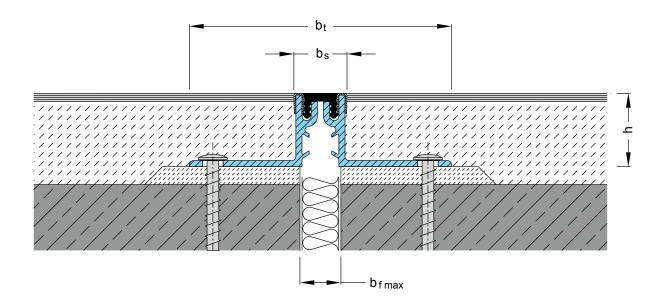


| Expansion joint cover | Joint width | Total mo- vement | Visible width | Total width | Joint height | Load bearing capacity | Load bearing capacity | Load bearing capacity |
|--------------------------|--|---------------------|------------------------------|-------------------|------------------|--------------------------|--------------------------|-----------------------------------|
| | <mark>b_{f max}</mark> [mm] | Δb f [mm] | b_s [mm] | bt [mm] | h [mm] | [kN] | [kN] | solid plastic tyres [kg/mm] |
| FPG 26 NI | 20 | 2 (±1) | 27 | 128 | 35 | 300 | 70 | 5 |

All information on load bearing capacity does only apply to non-floating floors. For installation in asphalt, please ask for our technical advice.

Production length: 4 m

Standard colours: black, grey



JOINT COVERS FOR EXPANSION JOINTS



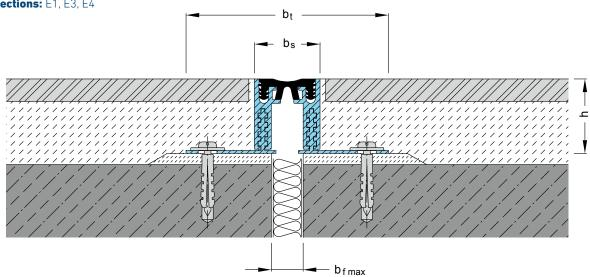
| Expansion joint cover | Joint width | Total movement | Visible width | Total width | Joint height | Load bearing capacity* | Load bearing capacity* |
|-----------------------|-----------------------------|-------------------------------|------------------------------|------------------------|------------------|---------------------------|---------------------------|
| | <mark>Þf max</mark> [mm] | Δb_f [mm] | b_s [mm] | b _t [mm] | h [mm] | (kN) | (kN) |
| FG 35/15 | 30 | 6 (±3) | 35 | 108 | 15 | 30 | 30 |
| FG 35/20 | 30 | 6 (±3) | 35 | 108 | 20 | 30 | 30 |
| FG 35/25 | 30 | 6 (±3) | 35 | 108 | 25 | 30 | 30 |
| FG 35/35 | 30 | 6 (±3) | 35 | 125 | 35 | 30 | 30 |
| FG 35/50 | 30 | 6 (±3) | 35 | 125 | 50 | 30 | 30 |
| FG 35/4055 | 30 | 6 (±3) | 35 | 108 | 40, 45, 50, 55 | 30 | 30 |
| FG 35/6075 | 30 | 6 (±3) | 35 | 108 | 60, 65, 70, 75 | 30 | 30 |
| FG 35/7590 | 30 | 6 (±3) | 35 | 108 | 75, 80, 85, 90 | 30 | 30 |
| FG 35/90105 | 30 | 6 (±3) | 35 | 108 | 90, 95, 100, 105 | 30 | 30 |

* no continuous use

All info on load capacities aply to doweled, not to floating installation. For installation in asphalt, please ask for our technical advice. **Production length:** 4 m

Production tength. 4 III

Standard colours: black, grey, beige, brown **Wall connections:** E1, E3, E4



JOINT COVERS FOR EXPANSION JOINTS



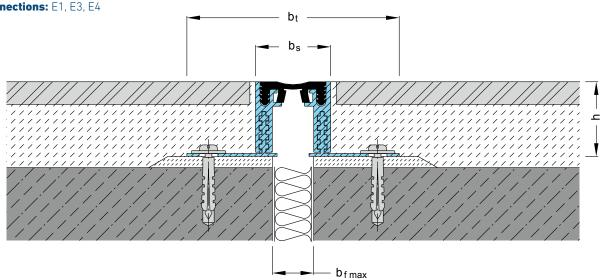
| Expansion joint cover | Joint width | Total movement | Visible width | Total width | Joint height | Load bearing capacity* | Load bearing capacity* |
|-----------------------|-----------------------------|--------------------|------------------------------|--------------------|------------------|---------------------------|---------------------------|
| | <mark>bf max</mark> [mm] | ∆bf [mm] | b_s [mm] | b t [mm] | h [mm] | (kN) | (kN) |
| FG 41/15 | 35 | 6 (±3) | 41 | 114 | 15 | 30 | 30 |
| FG 41/20 | 35 | 6 (±3) | 41 | 114 | 20 | 30 | 30 |
| FG 41/25 | 35 | 6 (±3) | 41 | 114 | 25 | 30 | 30 |
| FG 41/35 | 35 | 6 (±3) | 41 | 131 | 35 | 30 | 30 |
| FG 41/50 | 35 | 6 (±3) | 41 | 131 | 50 | 30 | 30 |
| FG 41/4055 | 35 | 6 (±3) | 41 | 114 | 40, 45, 50, 55 | 30 | 30 |
| FG 41/6075 | 35 | 6 (±3) | 41 | 114 | 60, 65, 70, 75 | 30 | 30 |
| FG 41/7590 | 35 | 6 (±3) | 41 | 114 | 75, 80, 85, 90 | 30 | 30 |
| FG 41/90105 | 35 | 6 (±3) | 41 | 114 | 90, 95, 100, 105 | 30 | 30 |

* no continuous use

All info on load capacities aply to doweled, not to floating installation. For installation in asphalt, please ask for our technical advice.

Production length: 4 m

Standard colours: black, grey, beige **Wall connections:** E1, E3, E4



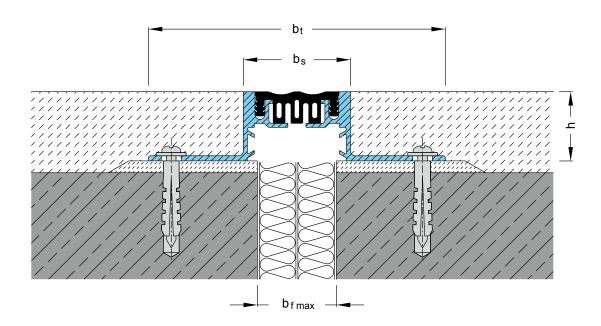
JOINT COVERS FOR EXPANSION JOINTS



| Expansion joint cover | Joint width | Total movement | Visible width | Total width | Joint height | Load bearing capacity | Load bearing capacity* |
|-----------------------|----------------------------------|---------------------|------------------------------|-------------|------------------|--------------------------|---------------------------|
| | | | | | | ~ ∼ | ∽- • |
| | ^bf max [mm] | Δb f [mm] | b_s [mm] | bt [mm] | h [mm] | [kN] | [kN] |
| FPG 55/20 | 50 | 8 (±4) | 55 | 150 | 20 | 30 | 300 |
| FPG 55/25 | 50 | 8 (±4) | 55 | 150 | 25 | 30 | 300 |
| FPG 55/35 | 50 | 8 (±4) | 55 | 150 | 35 | 30 | 300 |
| FPG 55/50 | 50 | 8 (±4) | 55 | 150 | 50 | 30 | 300 |
| FPG 55/75 | 50 | 8 (±4) | 55 | 150 | 75 | 30 | 300 |

* no continuous use

For installation in asphalt, please ask for our technical advice. Larger installation heights on request. Production length: 4 m Standard colours: black, grey, beige Wall connections: E1, E3, E4




FGH 65

THE EXPANSION JOINT COVER FOR AREAS WITH STRICT HYGIENIC REQUIREMENTS AND HIGH AESTHETIC DEMANDS

MIGUTEC

JOINT COVERS FOR EXPANSION JOINTS



| Expansion joint cover | Joint width | Total movement | Visible width | Total width | Joint height | Load bearing capacity* | Load bearing capacity* |
|-----------------------|-------------|----------------|---------------|-------------|--------------|---------------------------|---------------------------|
| | bf max | Δbf | bs | bt | h | ~~ | |
| | [mm] | [mm] | [mm] | [mm] | [mm] | [kN] | [kN] |
| FGH 65/38 | 50 | 20 (±10) | 65 | 148 | 38 | 30 | 300 |
| FGH 65/50 | 50 | 20 (±10) | 65 | 171 | 50 | 30 | 300 |
| FGH 65/60 | 50 | 20 (±10) | 65 | 171 | 60 | 30 | 300 |
| FGH 65/70 | 50 | 20 (±10) | 65 | 171 | 70 | 30 | 300 |

* no continuous use

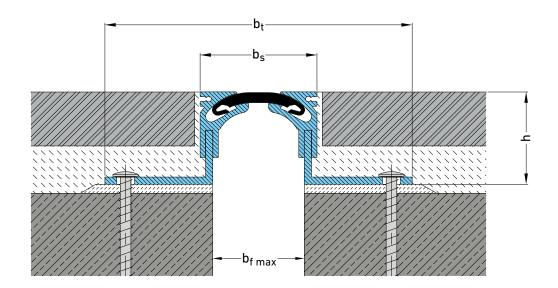
All information on load bearing capacity does only apply to non-floating floors.

For installation in asphalt, please ask for our technical advice.

Larger installation heights on request.

Production length: 3 m


Standard colours: black, grey Wall connections: E3, E4



FGH 2.0 EXPANSION JOINT COVERS WITH HYGIENIC REQUIREMENTS

MIGUTEC

JOINT COVERS FOR EXPANSION JOINTS



| Expansion joint cover | Joint width | Total movement | Visible width | Total width | Joint height | Load bearing capacity* | Load bearing capacity* |
|-----------------------|-----------------------|---------------------|-------------------|--------------------|------------------|---------------------------|---------------------------|
| | | | | | | ~~ | ~~ |
| | bf max [mm] | Δb f [mm] | bs [mm] | b t [mm] | h [mm] | [kN] | [kN] |
| FGH2 65/30 | 50 | 20 (±10) | 65 | 148 | 30 | 30 | |
| FGH2 65/38 | 50 | 20 (±10) | 65 | 148 | 38 | 30 | |
| FGH2 65/50 | 50 | 20 (±10) | 65 | 171 | 50 | 30 | |
| FGH2 65/60 | 50 | 20 (±10) | 65 | 171 | 60 | 30 | |
| FGH2 65/70 | 50 | 20 (±10) | 65 | 171 | 70 | 30 | |

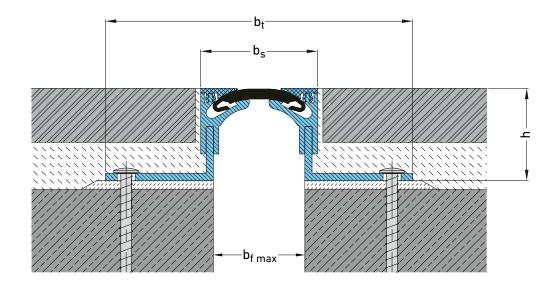
* no continuous use

All information on load bearing capacity does only apply to non-floating floors.

Larger installation heights on request.

Production length: 3 m

Standard colours: black, grey Wall connections: E3, E4




ESG 20

FOR FLOORS WITH HYGIENIC REQUIREMENTS, RESISTANT TO AGGRESSIVE FLUIDS

MIGUTEC

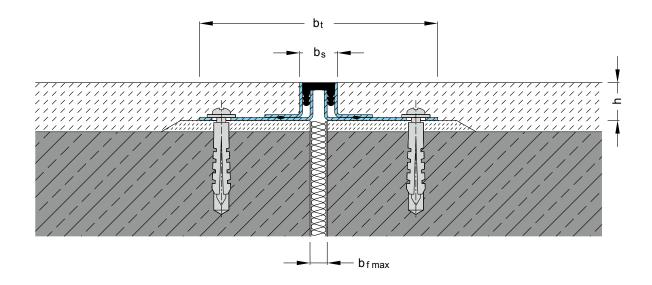
JOINT COVERS FOR EXPANSION JOINTS



| Expansion joint cover | Joint width | Total movement | Visible width | Total width | Joint height | Load bearing capacity* | Load bearing capacity* |
|-----------------------|-----------------------|--------------------|------------------------|-------------------|------------------|---------------------------|---------------------------|
| | bf max [mm] | ∆bf [mm] | b _s [mm] | bt [mm] | h [mm] | (kN] | (kN) |
| ESG 20/20 | 20 | 2 (±1) | 20 | 126 | 20 | 30 | 30 |
| ESG 20/35 | 20 | 2 (±1) | 20 | 95 | 35 | 30 | 30 |
| ESG 20/40 | 20 | 2 (±1) | 20 | 95 | 40 | 30 | 30 |
| ESG 20/50 | 20 | 2 (±1) | 20 | 95 | 50 | 30 | 30 |

* no continuous use

All info on load capacities aply to doweled, not to floating installation. Larger installation heights on request. Material: 1.4301 (alloy 304) Production length: 3 m (ESG 20/20: 2 m) Standard colours: black, grey Stainless steel: mill finish Wall connections: E3, E4



ESG 33

FOR FLOORS WITH HYGIENIC REQUIREMENTS, RESISTANT TO AGGRESSIVE FLUIDS

MIGUTEC

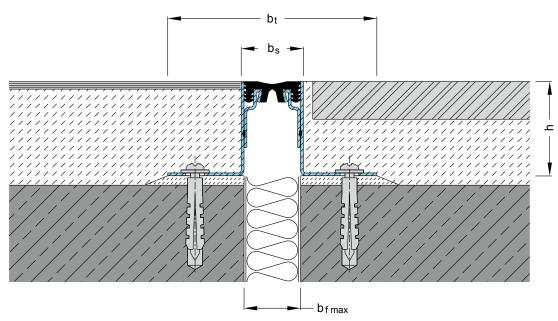
JOINT COVERS FOR EXPANSION JOINTS



| Expansion joint cover | Joint width | Total movement | Visible width | Total width | Joint height | Load bearing capacity* | Load bearing capacity* |
|-----------------------|-----------------------|---------------------|------------------------------|------------------------------|--------------|---------------------------|---------------------------|
| | bf max [mm] | Δb f [mm] | b_s [mm] | b_t [mm] | h [mm] | | 6-0 [kN] |
| ESG 33/15 | 30 | 6 (±3) | 33 | 139 | 15 | 30 | 30 |
| ESG 33/35 | 30 | 6 (±3) | 33 | 108 | 35 | 30 | 30 |
| ESG 33/40 | 30 | 6 (±3) | 33 | 108 | 40 | 30 | 30 |
| ESG 33/50 | 30 | 6 (±3) | 33 | 108 | 50 | 30 | 30 |

* no continuous use

All info on load capacities aply to doweled, not to floating installation. Larger installation heights on request. Material: 1.4301 (alloy 304) Production length: 3 m (ESG 33/15: 2 m) Standard colours: black, grey, beige, brown Stainless steel: mill finish Wall connections: E1, E3, E4



ESG 39

FOR FLOORS WITH HYGIENIC REQUIREMENTS, RESISTANT TO AGGRESSIVE FLUIDS

MIGUTEC

JOINT COVERS FOR EXPANSION JOINTS



| Expansion joint cover | Joint width | Total movement | Visible width | Total width | Joint height | Load bearing capacity* | Load bearing capacity* |
|-----------------------|--------------------|----------------|---------------|--------------------|--------------|---------------------------|---------------------------|
| | ^b f max | Δbr | bs | bt | h | ~~ | ~~ |
| | [mm] | [mm] | [mm] | • t [mm] | [mm] | [kN] | [kN] |
| ESG 39/15 | 35 | 6 (±3) | 39 | 145 | 15 | 30 | 30 |
| ESG 39/35 | 35 | 6 (±3) | 39 | 114 | 35 | 30 | 30 |
| ESG 39/40 | 35 | 6 (±3) | 39 | 114 | 40 | 30 | 30 |
| ESG 39/50 | 35 | 6 (±3) | 39 | 114 | 50 | 30 | 30 |

* no continuous use

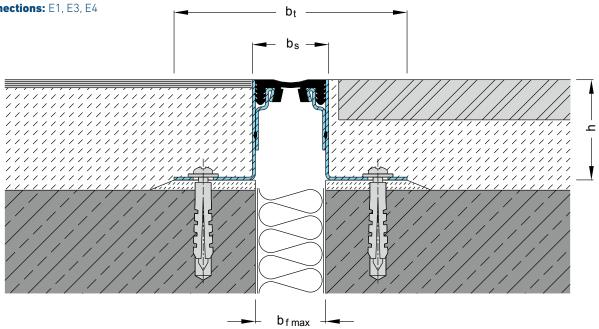
All information on load bearing capacity does only apply to non-floating floors.

For installation in asphalt, please ask for our technical advice.

Larger installation heights on request.

Material: 1.4301 (alloy 304)

Production length: 3 m (ESG 39/15: 2 m) Standard colours: black, grey, beige Wall connections: E1, E3, E4



ESG 60

FOR FLOORS WITH HYGIENIC REQUIREMENTS, RESISTANT TO AGGRESSIVE FLUIDS

MIGUTEC

JOINT COVERS FOR EXPANSION JOINTS



| Expansion joint cover | Joint width | Total mo- vement | Visible width | Total width | Joint height | Load bearing capacity | Load bearing capacity* | Load bearing capacity |
|--------------------------|-----------------------|---------------------|------------------------------|--------------------|------------------|--------------------------|---------------------------|--------------------------|
| | bf max [mm] | Δb f [mm] | b_s [mm] | b ţ [mm] | h [mm] | [kN] | [kN] | [kN] |
| ESG 60/19 | 40 | 8 (±4) | 60 | 160 | 19 | 30 | 90 | 35 |
| ESG 60/35 | 50 | 8 (±4) | 60 | 152 | 35 | 30 | 90 | 35 |

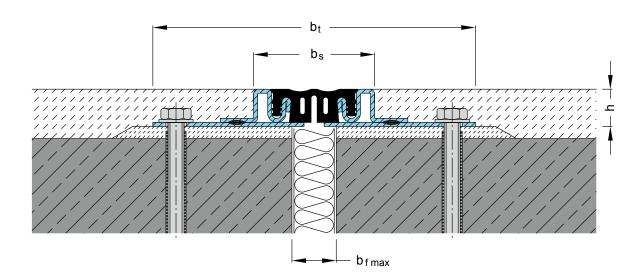
* no continuous use

All information on load bearing capacity does only apply to non-floating floors.

Larger installation heights on request.

Expansion joint covers from height 35 mm are supplied with a single-hole row and pre-drilled fixing holes.

Material: 1.4401 (alloy 316) Production length: 4 m Standard colour: grey Wall connections: E3, E4





Anti slip surface ensures good skid resistance Special striated surface, also suitbale for sports areas



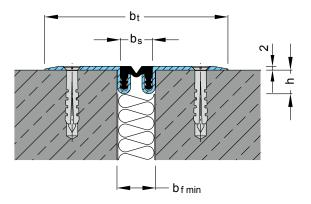
Flexible high quality elastomeric insert Hard wearing, temperature resistant (-30°C to +120°C)

Economical Insert replaceable at any time

Very flat design Perfect for surface fixing

| Expansion joint cover | Total movement | Total width | Joint width required | Width of insert | Installation height | Thickness of alu side plates | Load bearing capacity* |
|-----------------------|---------------------|-------------|-----------------------------|------------------------------|------------------------|---------------------------------|---------------------------|
| | Δb f [mm] | bt [mm] | <mark>bf min</mark> [mm] | b_s [mm] | h [mm] | [mm] | |
| FN 20 | 5 (+3/-2) | 97 | 20 | 17 | 12 | 2 | pedestrians |

* Light vehicles on request. Production length: 4 m Standard colours: black, grey Wall connections: E3, E4

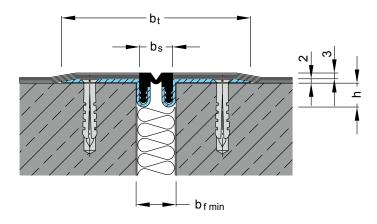


JOINT COVERS FOR EXPANSION JOINTS



| Expansion joint cover | Total mo- vement | Total width | Joint width required | for coverings | Width of insert | Installation height | Thickness of alu side plates | Load bearing capacity* |
|-----------------------|---------------------|-------------|----------------------------------|--------------------------|------------------------------|------------------------|---------------------------------|---------------------------|
| | Δb f [mm] | bt [mm] | ^bf min [mm] | thickness [mm] | b_s [mm] | h [mm] | | |
| FKN 20 | 5 (+3/-2) | 97 | 20 | 3 | 17 | 12 | 2 | pedestrians |

* Light vehicles on request. Production length: 4 m Standard colour: grey Wall connections: E3, E4



JOINT COVERS FOR EXPANSION JOINTS



Perfectly designed insert 5 mm high upstand in conjunction with carpets

2 Flexible high quality elastomeric insert Hard wearing, temperature resistant (-30°C to +120°C)

1

3

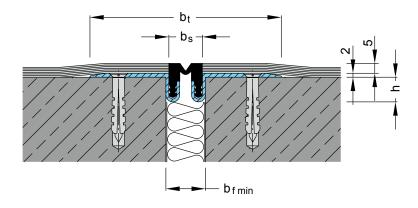
4

Economical Insert replaceable at any time


Very flat design Perfect for surface fixing

| Expansion joint cover | t Total mo- vement | Total width | Joint width required | for coverings | Width of insert | Installation height | Thickness of alu side plates | Load bearing capacity* |
|--------------------------|---------------------------|-------------|-----------------------|--------------------------|------------------------------|------------------------|---------------------------------|---------------------------|
| | <mark>Δb</mark> f [mm] | bt [mm] | bf min [mm] | thickness [mm] | b_s [mm] | h [mm] | | |
| FTN 20 | 5 (+3/-2) | 97 | 20 | 5 | 17 | 12 | 2 | pedestrians |

* Light vehicles on request. Production length: 4 m Standard colours: black, grey Wall connections: E3, E4



JOINT COVERS FOR EXPANSION JOINTS



1 Anti slip surface ensures good skid resistance Special striated surface, also suitbale for sports areas



3

Flexible high quality elastomeric insert Hard wearing, temperature resistant (-30°C to +120°C)

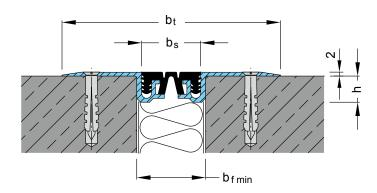
Economical Insert replaceable at any time

4 Very flat design Perfect for surface fixing

| Expansion joint cover | Total movement | Total width | Joint width required | Width of insert | Installation height | Thickness of alu side plates | Load bearing capacity* |
|-----------------------|---------------------------|--------------------|----------------------------------|------------------------------|------------------------|---------------------------------|---------------------------|
| | <mark>Δb</mark> f [mm] | b t [mm] | ^bf min [mm] | b_s [mm] | h [mm] | [mm] | |
| FN 35 | 10 (±5) | 112 | 35 | 30 | 13 | 2 | pedestrians |

* Light vehicles on request. Production length: 4 m

Standard colours: black, grey, beige **Wall connections:** E3, E4



JOINT COVERS FOR EXPANSION JOINTS



Perfectly designed insert 3 mm high upstand can be welded with PVC floorings



1

3

Economical Insert replaceable at any time

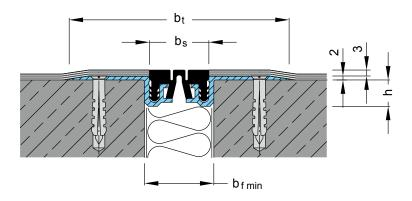


| Expansion join cover | Total mo- vement | Visible width | Total width | Joint width required | for cover- ings | Width of insert | Installation height | Thickness of alu side plates | Load bearing capacity* |
|-------------------------|-------------------------------------|--------------------|------------------------|-------------------------|--------------------------|------------------------------|------------------------|---------------------------------|---------------------------|
| | <mark>Δb_f</mark> [mm] | b t [mm] | b _t [mm] | bf min [mm] | thickness [mm] | b_s [mm] | h [mm] | [mm] | |
| FKN 35 | 10 (±5) | 30 | 112 | 35 | 3 | 30 | 13 | 2 | pedestrians |

* Light vehicles on request.

Production length: 4 m

Standard colours: black, grey, beige, brown **Wall connections:** E3, E4



JOINT COVERS FOR EXPANSION JOINTS

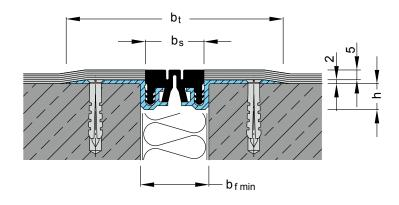


| Expansion joint cover | Total mo- vement | Visible width | Total width | Joint width required | for cover- ings | Width of insert | Installation height | Thickness of alu side plates | Load bearing capacity* |
|--------------------------|-------------------------------|------------------|-------------|-------------------------|--------------------------|------------------------|------------------------|---------------------------------|---------------------------|
| | Δb_f [mm] | bt [mm] | bt [mm] | bf min [mm] | thickness [mm] | b _s [mm] | h [mm] | [mm] | |
| FTN 35 | 10 (±5) | 30 | 112 | 35 | 5 | 30 | 13 | 2 | pedestrians |

* Light vehicles on request.

Production length: 4 m

Standard colours: black, grey, beige, brown **Wall connections:** E3, E4

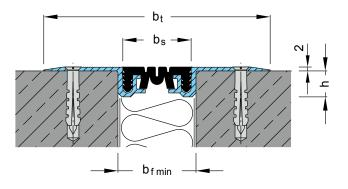


JOINT COVERS FOR EXPANSION JOINTS



| Expansion joint cover | Total movement | Total width | Joint width required | Width of insert | Installation height | Thickness of alu side plates | Load bearing capacity* |
|--------------------------|---------------------|-------------------|-------------------------|-------------------|------------------------|---------------------------------|---------------------------|
| | ∆b f [mm] | bt [mm] | Þf min [mm] | bs [mm] | h [mm] | | |
| FN 41 | 14 (±7) | 118 | 41 | 35 | 13 | 2 | pedestrians |

* Light vehicles on request. Production length: 4 m Standard colours: black, grey, beige Wall connections: E3, E4



JOINT COVERS FOR EXPANSION JOINTS



1 Anti slip surface ensures good skid resistance Special striated surface, also suitbale for sports areas



3

Flexible high quality elastomeric insert Hard wearing, temperature resistant (-30°C to +120°C)

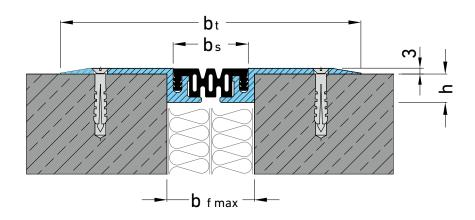
Economical Insert replaceable at any time



| Expansion joint cover | Total movement | Total width | Joint width required | Width of insert | Installation height | Thickness of alu side plates | Load bearing capacity* |
|-----------------------|---------------------|-------------------|-------------------------|------------------------------|------------------------|---------------------------------|---------------------------|
| | Δb f [mm] | bt [mm] | Þf min [mm] | b_s [mm] | h [mm] | [mm] | |
| FN 50 | 16 (±8) | 170 | 50 | 43 | 16 | 3 | pedestrians |

* Light vehicles on request. **Production length:** 4 m **Standard colours:** black, grey, beige

Wall connections: E3, E4

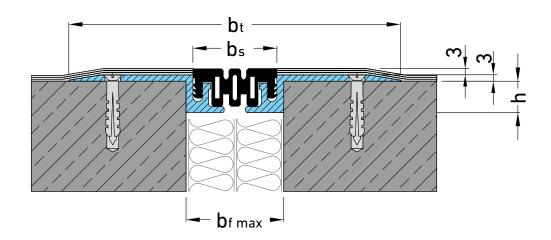


JOINT COVERS FOR EXPANSION JOINTS



Installation **Expansion joint** Total mo-**Total width** Joint width for coverings Width of Thickness of Load bearing cover vement required insert height alu side plates capacity* 名 bt [mm] b_s [mm] Δbf ^bf min thickness FKN 50 16 (±8) 170 50 3 43 16 3 pedestrians

* Light vehicles on request. Production length: 4 m Standard colours: black, grey Wall connections: E3, E4

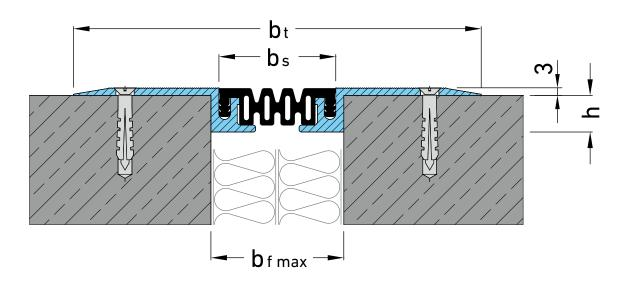


JOINT COVERS FOR EXPANSION JOINTS



| Expansion joint cover | Total movement | Total width | Joint width required | Width of insert | Installation height | Thickness of alu side plates | Load bearing capacity* |
|--------------------------|---------------------|--------------------|----------------------------------|------------------------------|------------------------|---------------------------------|---------------------------|
| | Δb f [mm] | b t [mm] | ^bf min [mm] | b_s [mm] | h [mm] | [mm] | |
| FN 58 | 22 (±11) | 178 | 60 | 52 | 16 | 3 | pedestrians |

* Light vehicles on request. Production length: 4 m Standard colours: black, grey, beige Wall connections: E3, E4



FN 65 / FN 85

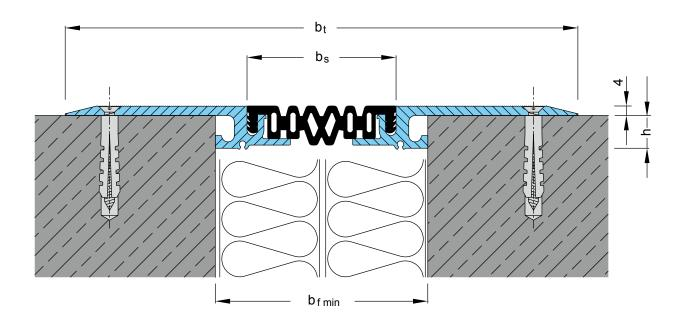
MIGUTEC

JOINT COVERS FOR EXPANSION JOINTS



| Expansion joint cover | Total mo- vement | Visible width | Total width | Joint width required | Width of insert | Installation height | Thickness of alu side plates | Load bearing capacity* |
|--------------------------|---------------------|------------------------------|--------------------|----------------------------------|------------------------------|------------------------|---------------------------------|---------------------------|
| | Δb f [mm] | b_s [mm] | b t [mm] | ^bf min [mm] | b_s [mm] | h [mm] | [mm] | |
| FN 65 | 22 (±11) | | 224 | 80 | 18 | 4 | 52 | pedestrians |
| FN 85 | 30 (±15) | | 242 | 100 | 18 | 4 | 70 | pedestrians |

* Light vehicles on request. Production length: 4 m Standard colours: black, grey, beige Wall connections: E3, E4



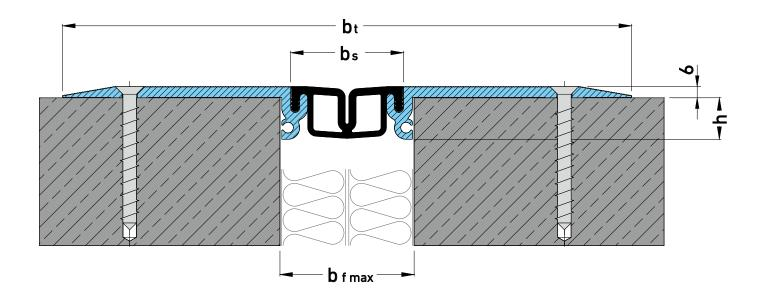
JOINT COVERS FOR EXPANSION JOINTS



| Expansion joint cover | Total movement | Total width | Joint width required | Width of insert | Installation height | Thickness of alu side plates | Load bearing capacity |
|-----------------------|---------------------|-------------|-----------------------------|--------------------|------------------------|---------------------------------|--------------------------|
| | Δb f [mm] | bt [mm] | <mark>Þf min</mark> [mm] | b s [mm] | h [mm] | [mm] | [kN] |
| FN 110 | 60 (±30) | 311 | 75 | 64 | 40 | 6,3 | 35 |

Installation instructions: Any unevenness in the surface to which the joint cover is being fixed must be remedied by using an epoxy adhesive e.g. Reckli-Adhesive EP. Thereafter the aluminium brackets must be fixed on both sides with countersunk stainless steel screws e.g. Multi Monti type MMS-7,5 ES or similar, at 200 mm intervals.

Production length: 4 m **Standard colour:** black **Wall connections:** E3, E4





Flexible high quality elastomeric insert Hard wearing, temperature resistant (-30°C to +120°C)



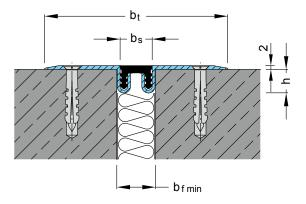
Economical Insert replaceable at any time

Anti slip surface ensures good skid resistance Special striated surface, also suitbale for sports areas

Very flat design Perfect for surface fixing

| Expansion joint cover | Total movement | Total width | Joint width required ^b f min | Width of insert | Installation height h | Thickness of alu side plates | Load bearing capacity* |
|--------------------------|----------------|-------------|---|------------------------|-----------------------------|---------------------------------|---------------------------|
| | [mm] | [mm] | [mm] | D _S [mm] | [mm] | | |
| FNG 20 | 2 (±1) | 97 | 20 | 17 | 12 | 2 | pedestrians |

* Light vehicles on request. Production length: 4 m Standard colours: black, grey Wall connections: E3, E4





Flexible high quality elastomeric insert Hard wearing, temperature resistant (-30°C to +120°C)



1

4

Economical Insert replaceable at any time



Anti slip surface ensures good skid resistance Special striated surface, also suitbale for sports areas

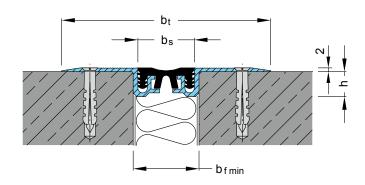
Very flat design Perfect for surface fixing

| Expansion joint cover | Total movement | Total width | Joint width required | Width of insert | Installation height | Thickness of alu side plates | Load bearing capacity* |
|-----------------------|---------------------|-------------|----------------------------------|------------------------|------------------------|---------------------------------|---------------------------|
| | Δb f [mm] | bt [mm] | ^bf min [mm] | b _s [mm] | h [mm] | | |
| FNG 35 | 6 (±3) | 112 | 35 | 30 | 13 | 2 | pedestrians |

* Light vehicles on request.

Production length: 4 m

Standard colours: black, grey, beige, brown Wall connections: E3, E4

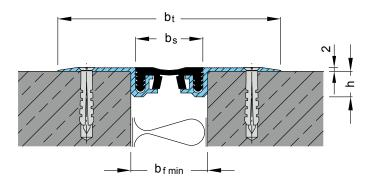


JOINT COVERS FOR EXPANSION JOINTS



| Expansion joint cover | Total movement | Total width | Joint width required | Width of insert | Installation height | Thickness of alu side plates | Load bearing capacity* |
|-----------------------|-------------------------------|------------------------------|-----------------------------|------------------------------|------------------------|---------------------------------|---------------------------|
| | Δb_f [mm] | b_t [mm] | <mark>bf min</mark> [mm] | b_s [mm] | h [mm] | [mm] | |
| FNG 41 | 6 (±3) | 118 | 41 | 35 | 13 | 2 | pedestrians |

* Light vehicles on request. Production length: 4 m Standard colours: black, grey, beige Wall connections: E3, E4



JOINT COVERS FOR EXPANSION JOINTS



Flexible high quality elastomeric insert Hard wearing, temperature resistant (-30°C to +120°C)



Anti slip surface ensures good skid resistance Special striated surface, also suitbale for sports areas

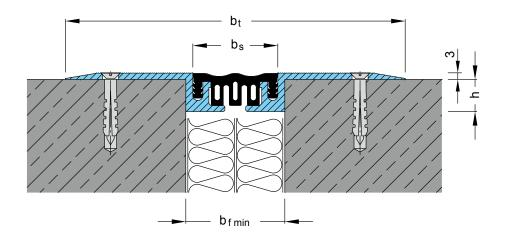
Economical Insert replaceable at any time

4 Very flat design Perfect for surface fixing

| Expansion joint cover | Total movement | Total width | Joint width required | Width of insert | Installation height | Thickness of alu side plates | Load bearing capacity* |
|--------------------------|---------------------|-------------|----------------------------|------------------------|------------------------|---------------------------------|---------------------------|
| | Δb f [mm] | bt [mm] | ^b f min [mm] | b _s [mm] | h [mm] | | |
| FNG 50 | 8 (±4) | 170 | 50 | 43 | 16 | 3 | pedestrians |


* Light vehicles on request. **Production length:** 4 m

Standard colours: black, grey, beige **Wall connections:** E3, E4



ESF-L 9 AL

MIGUTEC



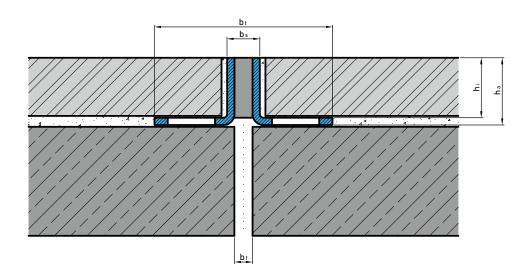
Fit for traffic with pallet trucks or forklift trucks

Under the condition of sufficient load-bearing capacity of the ground With solid aluminium brackets EPDM insert covers entire joint height UV/Ozone consistent High resistancy against chemicals Slim visible surface High pressure and deformation resistancy of the EPDM filler material Smoothed surface for better connection with adjacent flooring Suitable for subsequent grinding Reduction of sound impact

| Expansion joint cover | Joint width | Total mo- vement | Visible width | Total width | Joint height total | Clear height | Load bearing capacity | Load bearing capacity |
|-----------------------|-----------------------------|-------------------------------|-------------------------------|-------------|-----------------------|--------------------|--------------------------|--------------------------|
| | <mark>bf max</mark> [mm] | ∆b_f [mm] | b_{s [mm]} | bt [mm] | ha [mm] | h j [mm] | (kN) | [kN] |
| ESF-L 9/18 AL | 5 | 2 (±1) | 9 | 49 | 18,5 | 16,5 | 300 | 35 |
| ESF-L 9/19 AL | 5 | 2 (±1) | 9 | 49 | 19 | 17 | 300 | 35 |
| ESF-L 9/20 AL | 5 | 2 (±1) | 9 | 49 | 20,5 | 18,5 | 300 | 35 |
| ESF-L 9/22 AL | 5 | 2 (±1) | 9 | 49 | 22 | 20 | 300 | 35 |
| ESF-L 9/24 AL | 5 | 2 (±1) | 9 | 49 | 24 | 22 | 300 | 35 |
| ESF-L 9/27 AL | 5 | 2 (±1) | 9 | 49 | 27 | 25 | 300 | 35 |
| ESF-L 9/32 AL | 5 | 2 (±1) | 9 | 49 | 32 | 30 | 300 | 35 |
| ESF-L 9/42 AL | 5 | 2 (±1) | 9 | 49 | 42 | 40 | 300 | 35 |
| ESF-L 9/52 AL | 5 | 2 (±1) | 9 | 49 | 52 | 50 | 300 | 35 |


Production length: 2.50 m

EPDM colours: black, grey, beige



ESF-U 10 AL

MIGUTEC



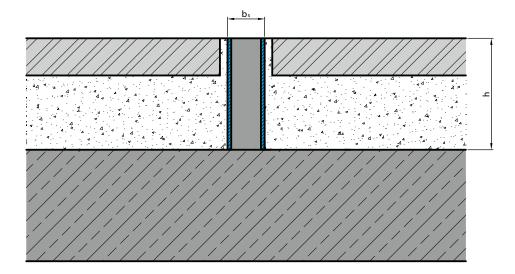
Fit for traffic with pallet trucks or forklift trucks

Under the condition of sufficient load-bearing capacity of the ground With solid aluminium brackets EPDM insert covers entire joint height UV/Ozone consistent High resistancy against chemicals Slim visible surface High pressure and deformation resistancy of the EPDM filler material Smoothed surface for better connection with adjacent flooring Suitable for subsequent grinding Reduction of sound impact

| Expansion joint cover | Total movement | Visible width | Joint height total | Load bearing capacity | Load bearing capacity |
|-----------------------|--------------------|-------------------|--------------------|-----------------------|-----------------------|
| | | | | ~~ | - |
| | Δbf [mm] | bs [mm] | h [mm] | [kN] | [kN] |
| ESF-U 10/10 AL | 2 (±1) | 10 | 10 | 300 | 35 |
| ESF-U 10/15 AL | 2 (±1) | 10 | 15 | 300 | 35 |
| ESF-U 10/20 AL | 2 (±1) | 10 | 20 | 300 | 35 |
| ESF-U 10/30 AL | 2 (±1) | 10 | 30 | 300 | 35 |
| ESF-U 10/40 AL | 2 (±1) | 10 | 40 | 300 | 35 |
| ESF-U 10/50 AL | 2 (±1) | 10 | 50 | 300 | 35 |
| ESF-U 10/60 AL | 2 (±1) | 10 | 60 | 300 | 35 |
| ESF-U 10/70 AL | 2 (±1) | 10 | 70 | 300 | 35 |
| ESF-U 10/80 AL | 2 (±1) | 10 | 80 | 300 | 35 |
| ESF-U 10/90 AL | 2 (±1) | 10 | 90 | 300 | 35 |
| ESF-U 10/100 AL | 2 (±1) | 10 | 100 | 300 | 35 |

Production length: 2.50 m

EPDM colours: black, grey, beige





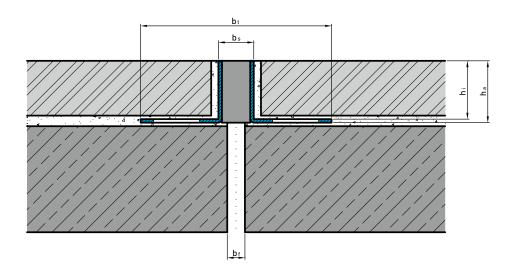
Fit for traffic with pallet trucks or forklift trucks

Under the condition of sufficient load-bearing capacity of the ground With solid stainless steel brackets EPDM insert covers entire joint height UV/Ozone consistent High resistancy against chemicals Slim visible surface High pressure and deformation resistancy of the EPDM filler material Smoothed surface for better connection with adjacent flooring Suitable for subsequent grinding Reduction of sound impact

| Expansion joint cover | Joint width | Total mo- vement | Visible width | Total width | Joint height total | Clear height | Load bearing capacity | Load bearing capacity |
|-----------------------|-----------------------------|---------------------|-------------------|-------------------|------------------------|--------------|--------------------------|--------------------------|
| | <mark>bf max</mark> [mm] | ∆bf [mm] | bs [mm] | bt [mm] | h _a [mm] | hj [mm] | [kN] | |
| ESF-L 10/17 ES | 8 | 2 (±1) | 10 | 52 | 17,5 | 16,5 | 300 | 35 |
| ESF-L 10/18 ES | 8 | 2 (±1) | 10 | 52 | 18 | 17 | 300 | 35 |
| ESF-L 10/19 ES | 8 | 2 (±1) | 10 | 52 | 19,5 | 18,5 | 300 | 35 |
| ESF-L 10/21 ES | 8 | 2 (±1) | 10 | 52 | 21 | 20 | 300 | 35 |
| ESF-L 10/23 ES | 8 | 2 (±1) | 10 | 52 | 23 | 22 | 300 | 35 |
| ESF-L 10/26 ES | 8 | 2 (±1) | 10 | 52 | 26 | 25 | 300 | 35 |
| ESF-L 10/31 ES | 8 | 2 (±1) | 10 | 52 | 31 | 30 | 300 | 35 |
| ESF-L 10/41 ES | 8 | 2 (±1) | 10 | 52 | 41 | 40 | 300 | 35 |
| ESF-L 10/51 ES | 8 | 2 (±1) | 10 | 52 | 51 | 50 | 300 | 35 |


Production length: 2.50 m

Material: 1.4301 (alloy 304) EPDM colours: black, grey, beige



ESF-U 10 ES

MIGUTEC

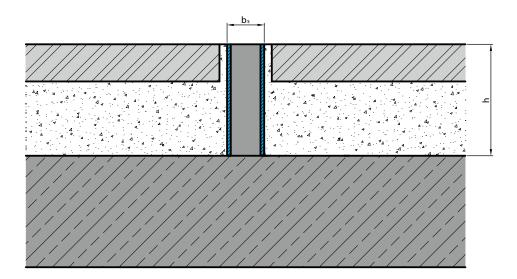


Fit for traffic with pallet trucks or forklift trucks

Under the condition of sufficient load-bearing capacity of the ground With solid stainless steel brackets EPDM insert covers entire joint height UV/Ozone consistent High resistancy against chemicals Slim visible surface High pressure and deformation resistancy of the EPDM filler material Smoothed surface for better connection with adjacent flooring Suitable for subsequent grinding Reduction of impact noise

| Expansion joint cover | Total movement | Visible width | Joint height total | Load bearing capacity | Load bearing capacity |
|-----------------------|--------------------|-------------------|--------------------|-----------------------|-----------------------|
| | | | | 6-0 | |
| | ∆bf [mm] | bs [mm] | h [mm] | [kN] | [kN] |
| ESF-U 10/20 ES | 2 (±1) | 10 | 20 | 300 | 35 |
| ESF-U 10/30 ES | 2 (±1) | 10 | 30 | 300 | 35 |
| ESF-U 10/40 ES | 2 (±1) | 10 | 40 | 300 | 35 |
| ESF-U 10/50 ES | 2 (±1) | 10 | 50 | 300 | 35 |
| ESF-U 10/60 ES | 2 (±1) | 10 | 60 | 300 | 35 |
| ESF-U 10/70 ES | 2 (±1) | 10 | 70 | 300 | 35 |
| ESF-U 10/80 ES | 2 (±1) | 10 | 80 | 300 | 35 |
| ESF-U 10/90 ES | 2 (±1) | 10 | 90 | 300 | 35 |
| ESF-U 10/100 ES | 2 (±1) | 10 | 100 | 300 | 35 |

Production length: 2.50 m Material: 1.4301 (alloy 304) EPDM colours: black, grey, beige



FOR CONTRACTION JOINTS IN FLOORS WITH HIGH LOAD CAPACITY

MIGUTEC

JOINT COVERS FOR EXPANSION JOINTS



Solid all-metal expansion joint cover Hard wearing, maintenance free, long lasting

High load capacity Solid aluminium brackets, suitable for hard plastic tyres

3

1

2

Small visible surface Slim design, visible width of cover 10 mm only

4 MultiHole mounting bracket for secure fixing

Now available Anodized!

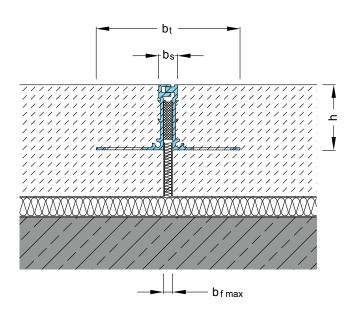
This expansion joint cover is on offer in anodized colours as of now. Available as standard in the four colours shown below, we will be pleased to offer you further colours upon request

| Expansion joint cover | Joint width | Total mo- vement | Visible width | Total width | Joint height total | Load bearing capacity | Load bearing capacity | Load bearing capacity |
|--------------------------|----------------------------------|---------------------|------------------------------|------------------------------|-----------------------|--------------------------|--------------------------|--------------------------|
| | ^bf max [mm] | ∆b f [mm] | b_s [mm] | b_t [mm] | h [mm] | [kN] | [kN] | tyres [kg/mm] |
| ESF 10/12 AL | 10 | 4 (±2) | 10 | 77 | 12 | 600 | 130 | 6,5 |
| ESF 10/15 AL | 10 | 4 (±2) | 10 | 77 | 15 | 600 | 130 | 6,5 |
| ESF 10/17 AL | 10 | 4 (±2) | 10 | 77 | 17 | 600 | 130 | 6,5 |
| ESF 10/25 AL * | 10 | 4 (±2) | 10 | 77 | 25 | 600 | 130 | 6,5 |
| ESF 10/35 AL * | 10 | 4 (±2) | 10 | 77 | 35 | 600 | 130 | 6,5 |
| ESF 10/40 AL * | 10 | 4 (±2) | 10 | 77 | 40 | 600 | 130 | 6,5 |
| ESF 10/50 AL * | 10 | 4 (±2) | 10 | 77 | 50 | 600 | 130 | 6,5 |
| ESF 10/60 AL * | 10 | 4 (±2) | 10 | 77 | 60 | 600 | 130 | 6,5 |

* Joint cover with possibility of equal-height and equal-sided connection

All information on load bearing capacity does only apply to non-floating floors. Further installation heights on request.

Production length: 4 m

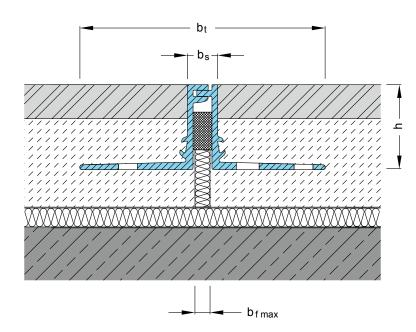


JOINT COVERS FOR EXPANSION JOINTS



| Expansion joint cover | Joint width | Total mo- vement | Visible width | Total width | Joint height total | Load bearing capacity | Load bearing capacity | Load bearing capacity |
|--------------------------|-----------------------------|---------------------|--------------------|-------------------|-----------------------|--------------------------|--------------------------|--------------------------|
| | <mark>bf max</mark> [mm] | ∆b f [mm] | b s [mm] | bt [mm] | h [mm] | [kN] | [kN] | tyres [kg/mm] |
| ESF 16/35 AL | 10 | 6 (±3) | 17 | 130 | 35 | 600 | 130 | 8 |
| ESF 16/45 AL | 10 | 6 (±3) | 17 | 130 | 45 | 600 | 130 | 8 |
| ESF 16/60 AL | 10 | 6 (±3) | 17 | 130 | 60 | 600 | 130 | 8 |

All information on load bearing capacity does only apply to non-floating floors. Larger installation heights on request. **Production length:** 4 m



ESF 22 NI

WITH CAPPINGS MADE OF STAINLESS STEEL; FOR CONTRACTION JOINTS IN FLOORS WITH HIGH LOAD CAPACITY

MIGUTEC

JOINT COVERS FOR EXPANSION JOINTS

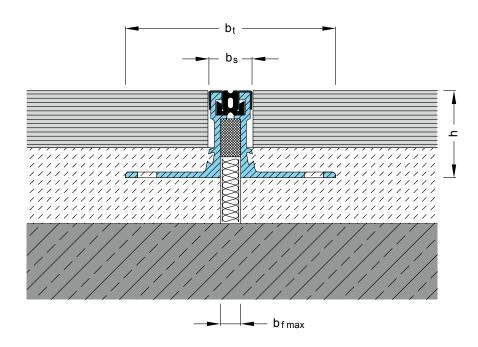


| Expansion joint cover | Joint width | Total mo- vement | Visible width | Total width | Joint height total | Load bearing capacity | Load bearing capacity | Load bearing capacity |
|--------------------------|-----------------------------|---------------------|------------------------------|-------------------|-----------------------|--------------------------|--------------------------|--------------------------|
| | <mark>bf max</mark> [mm] | ∆b f [mm] | b_s [mm] | bt [mm] | h [mm] | [kN] | [kN] | tyres [kg/mm] |
| ESF 22/18 NI | 12 | 4 (±2) | 22 | 110 | 18 | 600 | 130 | 11 |
| ESF 22/30 NI | 12 | 4 (±2) | 22 | 110 | 30 | 600 | 130 | 11 |
| ESF 22/45 NI | 12 | 4 (±2) | 22 | 110 | 45 | 600 | 130 | 11 |
| ESF 22/60 NI | 12 | 4 (±2) | 22 | 110 | 60 | 600 | 130 | 11 |

All information on load bearing capacity does only apply to non-floating floors.

Production length: 4 m Material visible cover: 1.4301

Standard colours: black, grey



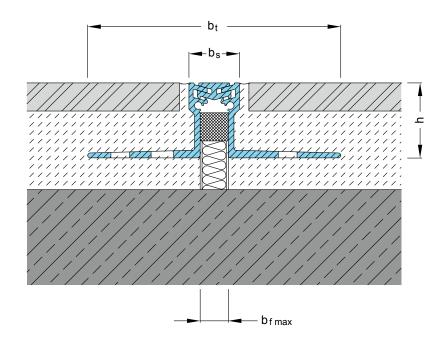
JOINT COVERS FOR EXPANSION JOINTS



| Expansion joint cover | Joint width | Total mo- vement | Visible width | Total width | Joint height total | Load bearing capacity | Load bearing capacity | Load bearing capacity |
|-----------------------|-----------------------|-------------------------------|------------------------------|------------------------------|-----------------------|--------------------------|--------------------------|-----------------------------------|
| | bf max [mm] | ∆b_f [mm] | b_s [mm] | b_t [mm] | h [mm] | [kN] | □ <u></u> [kN] | solid plastic tyres [kg/mm] |
| ESF 27/25 AL | 15 | 10 (±5) | 27 | 135 | 25 | 600 | 130 | 8 |
| ESF 27/30 AL | 15 | 10 (±5) | 27 | 135 | 31 | 600 | 130 | 8 |
| ESF 27/35 AL | 15 | 10 (±5) | 27 | 135 | 36 | 600 | 130 | 8 |
| ESF 27/40 AL | 15 | 10 (±5) | 27 | 135 | 40 | 600 | 130 | 8 |
| ESF 27/55 AL | 15 | 10 (±5) | 27 | 135 | 55 | 600 | 130 | 8 |

All information on load bearing capacity does only apply to non-floating floors. Larger installation heights on request.

Production length: 4 m



JOINT COVERS FOR EXPANSION JOINTS

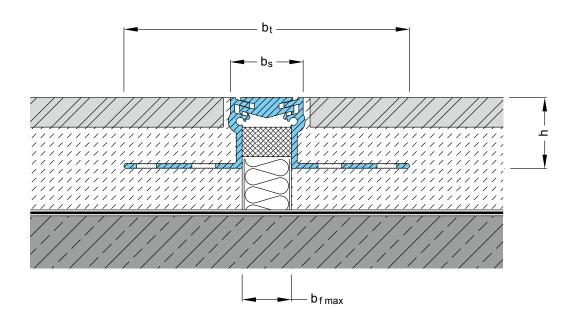


| Expansion joint cover | Joint width | Total mo- vement | Visible width | Total width | Joint height total | Load bearing capacity | Load bearing capacity | Load bearing capacity |
|--------------------------|-----------------------------|---------------------|------------------------------|------------------------------|-----------------------|--------------------------|--------------------------|-----------------------------------|
| | <mark>bf max</mark> [mm] | ∆b f [mm] | b_s [mm] | b_t [mm] | h [mm] | [kN] | [kN] | solid plastic tyres [kg/mm] |
| ESF 37/25 AL | 25 | 10 (±5) | 37 | 145 | 25 | 600 | 130 | 8 |
| ESF 37/30 AL | 25 | 10 (±5) | 37 | 145 | 31 | 600 | 130 | 8 |
| ESF 37/35 AL | 25 | 10 (±5) | 37 | 145 | 36 | 600 | 130 | 8 |
| ESF 37/40 AL | 25 | 10 (±5) | 37 | 145 | 40 | 600 | 130 | 8 |
| ESF 37/55 AL | 25 | 10 (±5) | 37 | 145 | 55 | 600 | 130 | 8 |

All information on load bearing capacity does only apply to non-floating floors.


Larger installation heights on request.

Production length: 4 m




JOINT CONNECTIONS EXPANSION JOINT COVERS

The matching height and side connection of joint cover lengths is carried out by way of connecting pins that slide into place (series ESF 10, ESF 27 and ESF 37) or by way of sliding of securing anchors to the joint cover buffet (series ESF 16).



Connecting pins that slide into place, example ESF 27/40 AL



Sliding of securing anchors, example ESF 16/45 AL

INSTALLATION NOTE EXPANSION JOINT COVERS

Expansion joint covers Between the cut-outs of the two aluminium angle joint covers, a joint filler is installed which is not included in the scope of delivery.

Series ESF 8, ESF 9 and ESF 10 : 5 mm, series ESF 22 NI : 12 mm, series ESF 16 : 10 mm, series ESF 27 : 15 mm, series ESF 37 : 25 mm.


The height of the joint filler depends on the required overall height. The separation must be made down to the raw concrete.

Before installing the expansion joint covers, make sure that the brackets are clean and free of grease. The slotted brackets of the joint cover are pushed into the first freshly applied mortar or screed layer and the joint cover is levelled to the correct height.

Then mortar or screed are used to complete the final surface.



D 12 / DE 12 FOR WALLS AND CEILINGS WITH PLASTER AND THE



Flexible high quality elastomeric insert Hard wearing, temperature resistant (-30°C to +120°C), replaceable

Large movement capacity Special flexible folded insert (up to 50 m length)



1

2

MultiHole mounting bracket for secure fixing

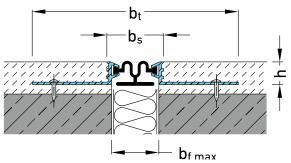
| Standard version | Joint width ^b f max [mm] | Total mo- vement Δb _f [mm] | Visible width b _s [mm] | Total width bt [mm] | Joint height h [mm] |
|---------------------|--|--|--|------------------------------|------------------------------|
| D 12/3 | 30 | 10 (±5) | 32 | 110 | 12 |
| D 12/5 | 75 | 40 (±20) | 75 | 155 | 12 |
| D 12/7 | 100 | 50 (±25) | 100 | 180 | 12 |
| D 12/9 | 150 | 100 (±50) | 150 | 230 | 12 |
| D 12/13 | 200 | 120 (±60) | 200 | 280 | 12 |
| D 12/14 | 250 | 180 (±90) | 250 | 330 | 12 |
| D 12/18 | 350 | 200 (±100) | 350 | 430 | 12 |

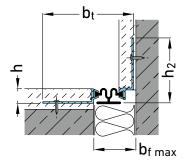
| Corner version | Joint width ^b f max [mm] | Total mo- vement Δbf [mm] | Visible width b _s [mm] | Total width b _t [mm] | Joint height h [mm] |
|-------------------|--|------------------------------------|--|--|------------------------------|
| DE 12/4 | 30 | 10 (±5) | 22 | 73 | 12 |
| DE 12/6 | 75 | 40 (±20) | 55 | 113 | 12 |
| DE 12/8 | 100 | 50 (±25) | 80 | 138 | 12 |
| DE 12/11 | 150 | 100 (±50) | 125 | 188 | 12 |
| DE 12/15 | 200 | 120 (±60) | 190 | 238 | 12 |
| DE 12/16 | 250 | 180 (±90) | 220 | 288 | 12 |
| DE 12/22 | 350 | 200 (±100) | 390 | 388 | 12 |


Production length: 4 m

Max. delivery length of the inlay: 50 m

Standard colours: grey. D 12/3 and DE 12/4 also available beige.








D 15 / DE 15

MIGUTEC

JOINT COVERS FOR EXPANSION JOINTS



High quality elastomeric insert for in- and outdoors Hard wearing, temperature resistant (-30°C to +120°C), replaceable

Large movement capacity Special flexible folded insert (up to 50 m length)



4

1

2

MultiHole mounting bracket for secure fixing

Double protection against water Due to double sliding of the sealing insert within metal joint covers

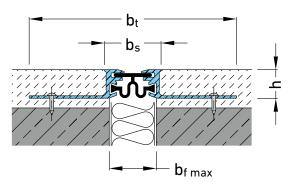
| Standard version | Joint width ^b f max [mm] | Total mo- vement Δb _f [mm] | Visible width b _s [mm] | Total width b _t [mm] | Joint height h [mm] |
|---------------------|--|---|--|--|------------------------------|
| D 15/3 | 30 | 10 (±5) | 32 | 110 | 15 |
| D 15/5 | 75 | 40 (±20) | 75 | 155 | 15 |
| D 15/7 | 100 | 50 (±25) | 100 | 180 | 15 |
| D 15/9 | 150 | 100 (±50) | 150 | 230 | 15 |
| D 15/13 | 200 | 100 (±50) | 200 | 280 | 15 |
| D 15/14 | 250 | 180 (±90) | 250 | 330 | 15 |
| D 15/18 | 350 | 200 (±100) | 350 | 430 | 15 |

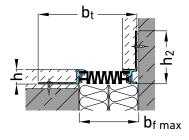
| Corner version | Joint width bf max [mm] | Total mo- vement Δb _f [mm] | Visible width b _s [mm] | Total width bt [mm] | Joint height h [mm] |
|-------------------|----------------------------------|--|--|------------------------------|------------------------------|
| DE 15/4 | 30 | 10 (±5) | 22 | 76 | 15 |
| DE 15/6 | 75 | 40 (±20) | 55 | 114 | 15 |
| DE 15/8 | 100 | 50 (±25) | 80 | 139 | 15 |
| DE 15/11 | 150 | 100 (±50) | 125 | 189 | 15 |
| DE 15/15 | 200 | 120 (±60) | 190 | 239 | 15 |
| DE 15/16 | 250 | 180 (±90) | 220 | 289 | 15 |
| DE 15/22 | 350 | 200 (±100) | 390 | 389 | 15 |

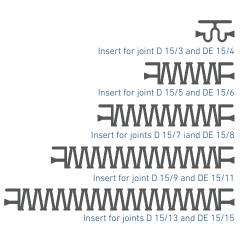
Production length: 4 m

Max. delivery length of the inlay: 50 m

Standard colours: grey. D 15/3 and DE 15/4 also available in beige.







D 20 / DE 20 FOR WALLS AND CEILINGS WITH PLASTER AND TILE

MIGUTEC

JOINT COVERS FOR EXPANSION JOINTS



Flexible high quality elastomeric insert Hard wearing, temperature resistant (-30°C to +120°C), replaceable

Large movement capacity Special flexible folded insert (up to 50 m length)



1

2

MultiHole mounting bracket for secure fixing

Double protection against water Due to double sliding of the sealing insert within metal joint covers

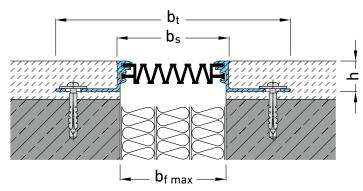
| Standard version | Joint width bf max [mm] | Total mo- vement Δb _f [mm] | Visible width b _s [mm] | Total width bt [mm] | Joint height h [mm] |
|---------------------|----------------------------------|--|--|------------------------------|------------------------------|
| D 20/3 | 30 | 10 (±5) | 32 | 111 | 20 |
| D 20/5 | 75 | 40 (±20) | 75 | 160 | 20 |
| D 20/7 | 100 | 50 (±25) | 100 | 180 | 20 |
| D 20/9 | 150 | 100 (±50) | 150 | 230 | 20 |
| D 20/13 | 200 | 120 (±60) | 200 | 280 | 20 |
| D 20/14 | 250 | 180 (±90) | 250 | 330 | 20 |
| D 20/18 | 350 | 200 (±100) | 350 | 430 | 20 |

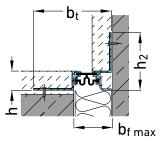
| Corner version | Joint width bf max [mm] | Total mo- vement Δb _f [mm] | Visible width b _s [mm] | Total width bt [mm] | Joint height h [mm] |
|-------------------|----------------------------------|--|--|------------------------------|------------------------------|
| DE 20/4 | 30 | 10 (±5) | 25 | 81 | 20 |
| DE 20/6 | 75 | 40 (±20) | 60 | 116 | 20 |
| DE 20/8 | 100 | 50 (±25) | 85 | 141 | 20 |
| DE 20/11 | 150 | 100 (±50) | 130 | 191 | 20 |
| DE 20/15 | 200 | 120 (±60) | 180 | 241 | 20 |
| DE 20/16 | 250 | 180 (±90) | 210 | 291 | 20 |
| DE 20/22 | 350 | 200 (±100) | 380 | 391 | 20 |


Production length: 4 m

Max. delivery length of the inlay: 50 m

Standard colours: grey. D 20/3 also available in beige.







FA 25 / FAE 25

MIGUTEC



Very flat design

2

1

3

4

Flexible high quality elastomeric insert Hard wearing, temperature resistant (-30°C to +120°C), replaceable

Quick and easy installation Aluminium brackets with cellular rubber joint tapes to compensate for unevenness in the building surface



Double protection against water Due to double sliding of the sealing insert within metal joint

covers



Large movement capacity Special flexible folded insert (up to 50 m length)

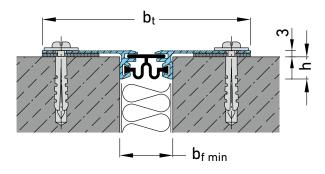
| Standard version | Joint width | Total mo- vement | Total width | Installation height | Corner ver- sion | Joint width | Total mo- vement | Total width | Installation height |
|---------------------|-----------------------------|-------------------------------|------------------------------|------------------------|---------------------|-----------------------|---------------------|------------------------------|------------------------|
| | <mark>bf max</mark> [mm] | Δb_f [mm] | b_t [mm] | [mm] | | bf max [mm] | Δb f [mm] | b_t [mm] | [mm] |
| FA 25/3 | 30 | 10 (±5) | 111 | 12 | FAE 25/4 | 30 | 10 (±5) | 69 | 12 |
| FA 25/5 | 75 | 40 (±20) | 157 | 12 | FAE 25/6 | 75 | 40 (±20) | 114 | 12 |
| FA 25/7 | 100 | 50 (±25) | 182 | 12 | FAE 25/8 | 100 | 50 (±25) | 139 | 12 |
| FA 25/9 | 150 | 100 (±50) | 232 | 12 | FAE 25/11 | 150 | 100 (±50) | 189 | 12 |
| FA 25/13 | 200 | 120 (±60) | 282 | 12 | FAE 25/15 | 200 | 120 (±60) | 239 | 12 |
| FA 25/14 | 250 | 180 (±90) | 332 | 12 | FAE 25/16 | 250 | 180 (±90) | 289 | 12 |
| FA 25/18 | 350 | 200 (±100) | 432 | 12 | FAE 25/22 | 350 | 200 (±100) | 389 | 12 |

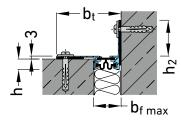
The expansion joint covers can also be supplied with holes for fixing with screws (distance 300 mm each).

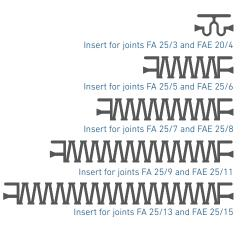
Please state exact details of total joint lengths in your order. The folded insert may then supplied in one piece up to approx. 50 m for the complete joint.

Production length: 4 m

Standard colours: grey. FA 25/3 and FAE 25/4 also available in beige.







FOR COVERING JOINTS IN WALLS, CEILINGS AND FACADES – SURFACE FIXING

MIGUTEC

JOINT COVERS FOR EXPANSION JOINTS



Flexible high quality elastomeric insert Hard wearing, temperature resistant (-30°C to +120°C)



3

1

Large movement capacity Special flexible folded insert for movements up to 20 mm

High flexibility of insert Suitable for straight and corner joints

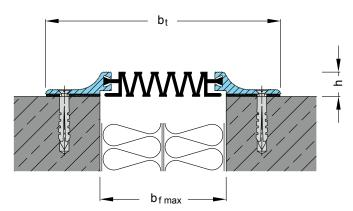
4 **Quick and easy installation** Aluminium brackets with cellular rubber joint tapes to compensate for unevenness in the building surface

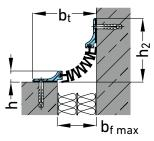
| Expansion joint cover | Joint width | Total movement | Total width | Installation height |
|-----------------------|-----------------------|-------------------------------|--------------------|------------------------|
| | bf max [mm] | Δb_f [mm] | b t [mm] | [mm] |
| FA 12/5 | 75 | 40 (±20) | 132 | 12 |
| FA 12/7 | 100 | 50 (±25) | 157 | 12 |
| FA 12/9 | 150 | 100 (±50) | 207 | 12 |
| FA 12/13 | 200 | 120 (±60) | 257 | 12 |
| FA 12/14 | 250 | 180 (±90) | 307 | 12 |
| FA 12/18 | 350 | 200 (±100) | 407 | 12 |


The expansion joint covers can also be supplied with holes for fixing with screws (distance 300 mm each).

Please state exact details of total joint lengths in your order. The folded insert may then supplied in one piece up to approx. 50 m for the complete joint.

Production length: 4 m **Standard colour:** grey








DF 35 / DF 41 / DF 50 / DF 58

MIGUTEC

FOR JOINTS IN WALLS OF SANDWICH TYPE PLASTERBOARD



2

Easy installation by means of nail or screws

Flexible high quality elastomeric insert Hard wearing, temperature resistant (-30°C to +120°C), replaceable

Same appearance of joints in floor and wall as the same type of insert is used for both applications by using inserts of series (FV 35 (DF 35) resp. FP 55 (DF50)



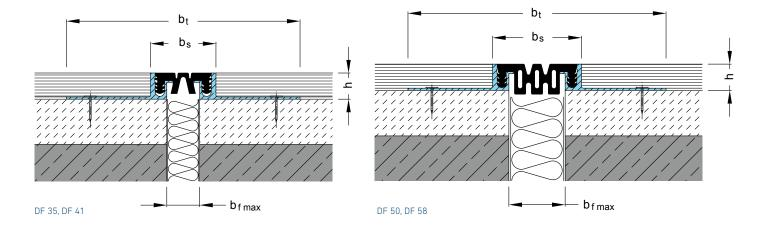
Solid all-metal expansion joint cover Hard wearing, maintenance-free, long lasting

| Expansion joint cover | Joint width | Total movement | Visible width | Total width | Joint height | Thickness of sandwich type plasterboard | |
|-----------------------|----------------------------------|---------------------------|------------------------------|--------------------|------------------|---|--|
| | ^bf max [mm] | <mark>Δb</mark> f [mm] | b_s [mm] | b ŧ [mm] | h [mm] | | |
| DF 35 | 30 | 10 (±5) | 35 | 125 | 14 | 12,5 | |
| DF 41 | 35 | 14 (±7) | 41 | 131 | 14 | 12,5 | |
| DF 50 | 50 | 16 (±8) | 48 | 138 | 14 | 12,5 | |
| DF 58 | 58 | 22 (±11) | 56 | 146 | 14 | 12,5 | |

Expansions joint covers are also available with smooth insert as DFG 35 (joint movement 6 mm \pm 3 mm), DFG 41 (joint movement 6 mm \pm 3 mm), DFG 50 (joint movement 8 mm \pm 4 mm).

This expansion joint cover DF 35 is to be combined with the floor joint FV35. Same applies to DF41 with FV41 and DF50 with FP55. **Production length:** 3 m

Standard colours: black, grey, beige. DF 35 also in brown. Wall connections: E1, E3, E4





1 Solid all-metal expansion joint cover

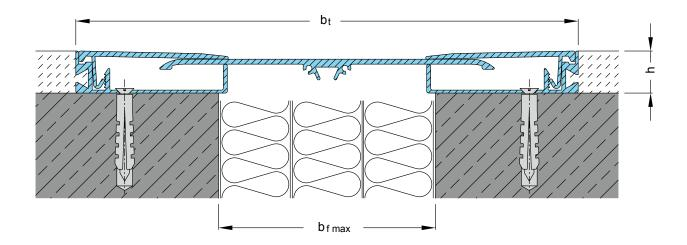
Hard wearing, maintenance-free, long lasting Large movement capacity

Designed for movement up to 100 mm Quick and easy installation

| Standard version | Joint width bf max [mm] | Total mo- vement Δb _f [mm] | Visible width b _s [mm] | Total width bt [mm] | Joint height h [mm] | Corner version | Joint width bf max [mm] | Total mo- vement Δb _f [mm] | | Total width bt [mm] | Joint height h [mm] |
|---------------------|----------------------------------|---|--|------------------------------|------------------------------|----------------|----------------------------------|--|-----|------------------------------|------------------------------|
| WP 255/22 | 110 | 100 (±50) | 255 | 255 | 22 | WP 255/22 E2 | 205 | 100 (±50) | 255 | 277 | 2 |

2

This expansion joint cover is also available for different joint widths. Details on request. **Standard colour:** Aluminium **Production length:** 3 m



WPK 50 / WPK 100

FOR COVERING JOINTS IN WALLS, CEILINGS AND FACADES

MIGUTEC

JOINT COVERS FOR EXPANSION JOINTS

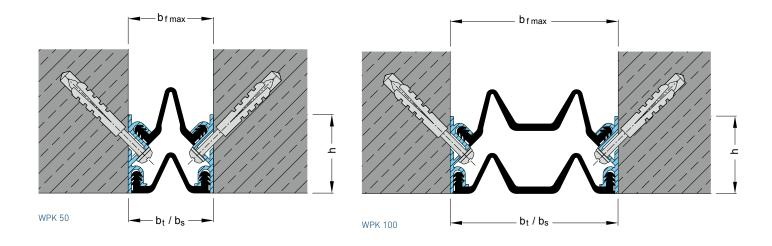


| Expansion joint cover | Joint width | Total movement | Visible width | Total width | Joint height | |
|-----------------------|-----------------------------|---------------------------|------------------------|-------------|------------------|--|
| | <mark>bf max</mark> [mm] | <mark>Δb</mark> f [mm] | b _s [mm] | bt [mm] | h [mm] | |
| WPK 50 | 50 | 45 (-20/+25) | 50 | 50 | 46 | |
| WPK 100 | 100 | 100 (±50) | 100 | 100 | 46 | |

Please state exact details of total joint lengths in your order.

Production length: 4 m

Standard colours: black, grey





High-quality TPE (thermoplastic elastomer) sealing Compensate unevenness of wall construction

Durable

Anodised surface for long-lasting high-grade visual appearance

Easy to install

Simply adjustable and quick to fasten



1

Invisible Fixing Innovative clip construction

| Standard Joint width wersion max. | | Total movement thermal | Visible width | Instal- lation height | Corner version | Joint width max. | Total movement thermal | Visible width | |
|-----------------------------------|-----------------------------|---------------------------|------------------------|-----------------------------|----------------|-----------------------|---------------------------|------------------------|--|
| | <mark>bf max</mark> [mm] | Δb _f [mm] | b _S [mm] | h [mm] | | bf max [mm] | Δb f [mm] | b _s [mm] | |
| WJC 50 | 50 | 65 (+25/-40) | 140 | 10 | WJC 50 E4 | 50 | 60 (+25/-35) | 83 | |
| WJC 100 | 100 | 140 (+50/-90) | 222 | 10 | WJC 100 E4 | 100 | 135 (+50/-85) | 165 | |
| WJC 150 | 150 | 215 (+75/-140) | 290 | 10 | WJC 150 E4 | 150 | 210 (+75/-135) | 233 | |
| WJC 200 * | 200 | 200 (+70/-130) | 340 | 10 | WJC 200 E4 * | 200 | 200 (+70/-130) | 273 | |

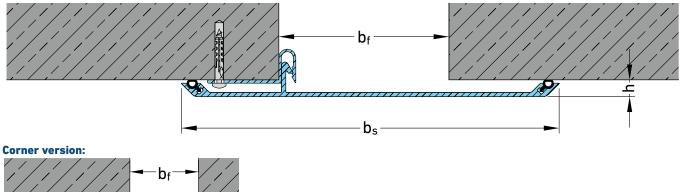
* Available on request.

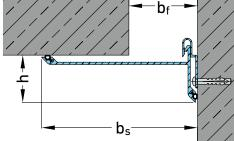
Joint width by the time of installation. Potential tolerance: $\pm \ 10 \ mm$

Further joint widths available on demand.

Standard colour: Aluminium anodised Other Colours on request

Production length: 3 m





JOINT COVERS FOR EXPANSION JOINTS



Perfect optical appearance

Flexible high quality elastomeric insert Hard wearing, weather and temperature resistant (-30°C to +120°C)

Quick and easy installation Special types of corner joints available

Secure and permanent fixing using stainless steel spring clips 20 cm each

| Expansion joint cover | Joint width | Covering Width | Joint depth | |
|-----------------------|-----------------------|-------------------|--------------------------------|--|
| | bf max [mm] | bt [mm] | h_{min} [mm] | |
| KF 55/1530 | 15-35 | 50 | 40 | |

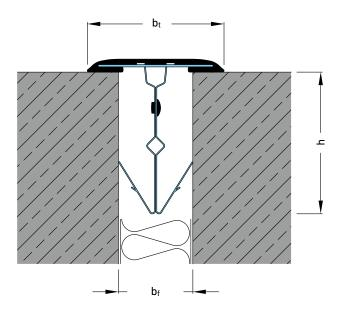
1

2

3

Continuous steel insert and stainless steel clips (5 spring clips will be supplied per running meter). Joint covers of series KF 55/1530 will be normally supplied with the short standard clip K1. Joint covers can also be supplied with longer clip K2 hmin = 75 mm), if desired (at extra charge). **Production length:** 20 m

Standard colour: grey



KF 250 / KFE 250

FOR COVERING JOINTS IN WALLS, CEILINGS AND FACADES

MIGUTEC



Aluminium cover with stainless steel spring clips very long durability



 \mathbf{T}

Secure and permanent fixing using stainless steel spring clips

Quick and easy installation

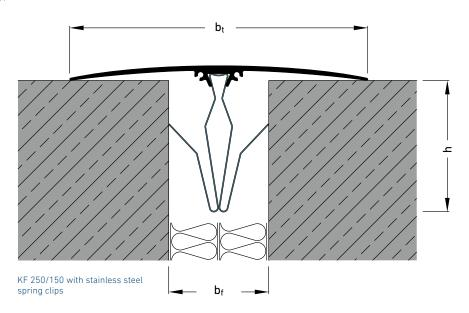
| Expansion joint cover | Joint width | Covering Width | Joint depth | Material | Standard color | |
|-----------------------|----------------------------------|----------------|-------------|-----------|----------------|--|
| | b_{f max} [mm] | | | | | |
| KF 250/30 | 15-35 | 50 | 40 | Aluminium | Aluminium | |
| KFE 250/31 | 15-35 | 40 | 40 | Aluminium | Aluminium | |
| KF 250/70 * | 15-35 | 70 | 40 | Aluminium | Aluminium | |
| KFE 250/71 | 15-35 | 50 | 40 | Aluminium | Aluminium | |
| KF 250/100 * | 15-35 | 100 | 40 | Aluminium | Aluminium | |
| KFE 250/101 ** | 35-60 | 75 | 70 | Aluminium | Aluminium | |
| KF 250/150 ** | 35-80 | 150 | 70 | Aluminium | Aluminium | |
| KF 250/170 ** | 35-80 | 170 | 70 | Aluminium | Aluminium | |

* Special clips for joint width 35-80 mm (joint depth min. 70 mm) are available on request.

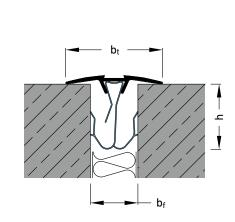
** Expansion joint covers are only available with special clips.

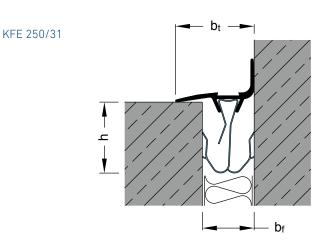
4 spring clips will be supplied per length of 3 m for expansion joint covers KF 250/30 to KFE 250/71. 6 spring clips are provided for expansion joint covers KF 250/100 to KF 250/150 and 8 spring clips for KF 250/170. The aluminium expansion joint covers can be factory-provided anodized or powder coated for significant orders.

Production length: 3 m



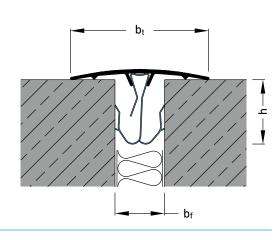
INSTALLATION EXAMPLES

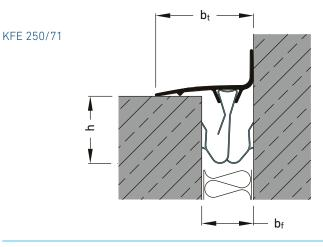




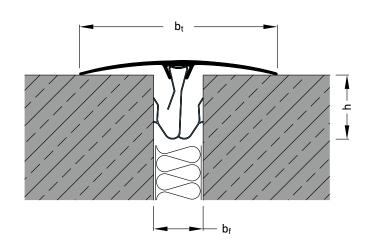


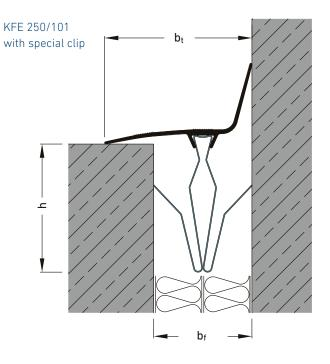
KF 250/30





KF 250/100







| Expansion joint cover | Joint width required | Total movement | Joint depth |
|-----------------------|-------------------------|----------------|-------------------|
| Cover | bs [mm] | | h2 [mm] |
| FB 20/1518 | 10 | 6 | 25 |
| FB 20/1820 | 12 | 6 | 25 |
| FB 20/2122 | 15 | 7 | 30 |
| FB 20/2422 | 18 | 7 | 30 |
| FB 20/3028 | 20 | 12 | 35 |
| FB 20/4030 | 28 | 14 | 45 |
| FB 20/5038 | 35 | 20 | 55 |
| FB 20/6048 | 45 | 20 | 65 |

Production length: 20 m Standard colours: black, grey



FB 20/4030

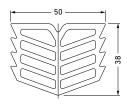
FB 20/1820





FB 20/5038

FB 20/2122

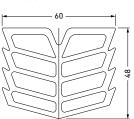


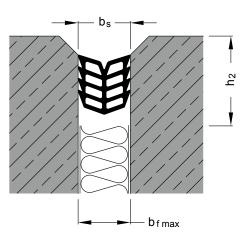


FB 20/2422



FB 20/6048






CP 50/25

MIGUTEC

JOINT COVERS FOR EXPANSION JOINTS



Application for suspended ceilings

Simple handling

Perfect combination of rigid edges and flexible concertinapart



1

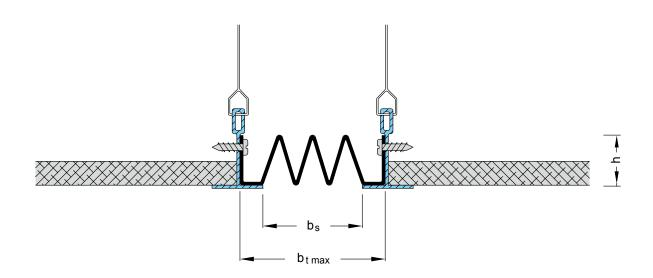
Easy application Light weight allows fast overhead installation

| Expansion joint cover | Total movement | Visible width | Total width | Joint height | |
|-----------------------|-------------------------------|------------------------------|------------------------|------------------|--|
| | Δb_f [mm] | b_s [mm] | b _t [mm] | h [mm] | |
| CP 25/25 | 50 (±25) | 25 | 50 | 25 | |
| CP 50/25 | 70 (±35) | 50 | 75 | 25 | |

Visible width of expansion joint depends on ceiling construction.

Production length: 4 m

Standard colour: beige



WALL CONNECTIONS

These wall connection versions are also available for the products lines: FK, FKN, FT, FTN, FG, FNG and FPG 55

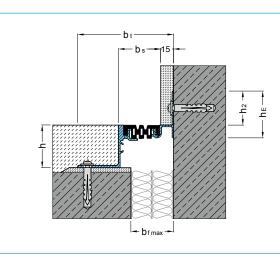
| Expansion joint | El | | | | | | E3 | | | | E4 | | | | |
|------------------|-----|----------------|-------------------|----|-------|-----|------------------|-------------------|------|-----|-----|-------------------|----|-------|--|
| cover | bţ | b _S | b _{fmax} | hE | h2 | bţ | b _{sbs} | b _{fmax} | hEhE | Þţ | bs | b _{fmax} | hE | h2 | |
| FL 21 / FLG 21 | - | - | - | - | - | 53 | 23 | 21 | 32 | 53 | 23 | 21 | 54 | 40 | |
| FLK 21 / FLT 21 | - | - | - | - | - | 53 | 21 | 21 | 32 | 53 | 21 | 21 | 54 | 37/35 | |
| FV 35 / FG 35 | 87 | 34 | 40 | 55 | 40 | 74 | 37 | 28 | 32 | 74 | 36 | 28 | 55 | 40 | |
| FK 35 / FT 35 | 87 | 32 | 40 | 55 | 37/35 | 74 | 35 | 28 | 32 | 74 | 34 | 28 | 55 | 37/35 | |
| FV 41 / FG 41 | 92 | 39 | 46 | 55 | 40 | 79 | 42 | 33 | 32 | 79 | 41 | 33 | 55 | 40 | |
| FP 55 / FPG 55 | 113 | 50 | 63 | 55 | 40 | 104 | 56 | 54 | 35 | 101 | 53 | 51 | 62 | 44 | |
| FK 55 | 113 | 44 | 63 | 55 | 37 | 104 | 50 | 54 | 35 | 101 | 47 | 51 | 62 | 41 | |
| FP 55-4S | 122 | 59 | 72 | 55 | 40 | 113 | 65 | 63 | 35 | 110 | 62 | 60 | 62 | 44 | |
| FP 55 MS-4S | 122 | 60 | 72 | 55 | 39 | 113 | 66 | 63 | 35 | 110 | 63 | 60 | 62 | 43 | |
| FP 65 | - | - | - | - | - | 136 | 66 | 63 | 45 | 134 | 64 | 60 | 70 | 45 | |
| FP 65 NI | - | - | - | - | - | 136 | 67 | 63 | 45 | 134 | 65 | 60 | 70 | 44 | |
| FGH 65 / FGH 2.0 | - | - | - | - | - | 134 | 67 | 60 | 37 | 136 | 71 | 64 | 81 | 44 | |
| FP 85 | - | - | - | - | - | 155 | 85 | 81 | 45 | 153 | 83 | 79 | 70 | 45 | |
| FP 105 | - | - | - | - | - | 182 | 112 | 108 | 45 | 180 | 110 | 106 | 70 | 45 | |
| ES 20 / ESG 20 | - | _ | - | - | _ | 70 | 22 | 20 | 35 | 70 | 22 | 20 | 75 | 40 | |
| ES 33 / ESG 33 | - | - | - | - | - | 73 | 35 | 33 | 35 | 73 | 35 | 33 | 75 | 40 | |
| ES 39 / ESG 39 | - | - | - | - | - | 78 | 40 | 38 | 35 | 78 | 40 | 38 | 75 | 40 | |
| ES 60 / ESG 60 | - | - | - | - | - | 108 | 62 | 58 | 32 | 109 | 63 | 59 | 75 | 43 | |
| FN 20 / FNG 20 | - | _ | - | - | _ | * | * | * | * | 61 | 61 | 23 | 55 | 40 | |
| FKN 20 / FTN 20 | - | - | - | - | - | * | * | * | * | 61 | 21 | 23 | 55 | 37/35 | |
| FN 35 / FNG 35 | 87 | 72 | 49 | 55 | 40 | * | * | * | * | 75 | 75 | 37 | 55 | 40 | |
| FKN 35 / FTN 35 | 87 | 32 | 49 | 55 | 37/35 | * | * | * | * | 75 | 34 | 37 | 55 | 37/35 | |
| FN 41 / FNG 41 | 92 | 77 | 54 | 55 | 40 | * | * | * | * | 80 | 80 | 42 | 55 | 40 | |
| FN 50 / FNG 50 | 122 | 107 | 62 | 55 | 40 | * | * | * | * | 110 | 110 | 50 | 62 | 44 | |
| FKN 50 | 122 | 44 | 62 | 55 | 37 | * | * | * | * | 110 | 47 | 50 | 62 | 41 | |
| FN 58 | 131 | 116 | 71 | 55 | 40 | * | * | * | * | 119 | 119 | 59 | 62 | 44 | |
| FN 65 | - | - | - | - | - | * | * | * | * | 145 | 145 | 74 | 71 | 45 | |
| FN 85 | - | - | - | - | - | * | * | * | * | 164 | 164 | 93 | 71 | 45 | |
| FN 110 | - | _ | - | _ | - | - | - | - | - | 192 | 192 | 75 | 70 | 43 | |

* after consultation

WALL CONNECTIONS

These wall connection versions are also available for the products lines: FK, FKN, FT, FTN, FG, FNG and FPG 55

FL 21, FV 35, FV 41, ES 20, ES 33, ES 39, ES 60 FP 55, FP 55 4S, FP 55 NI, FP 65, FP 85, FP 105, DF (FP 65, FP 85, FP 105 nicht E1)



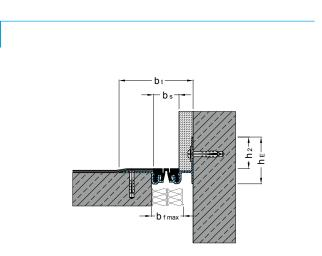
b t

÷

-bs

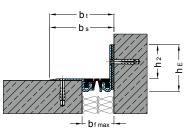
----b f max

FN 20, FN 35, FN 41, FN 50, FN 58, FN 65, FN 85 (FN 65, FN 85 nicht E1)



E4

E1



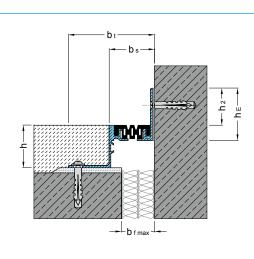
For joint covers FL 21, FK 21, FT 21, FN 21 the versions E3 and E4 are available.

For joint covers ES 60, ESG 60 the wall versions E3 and E4 are available.



E3

E1




MOULDED PARTS EXAMPLES



DIFFERENT DESIGN VERSIONS

OF THE CARRIER JOINT COVERS OF THE MIGUTEC EXPANSION JOINT COVER SYSTEM



Expansion joint covers with greater profile heights are mostly supplied with a single row of holes and pre-drilled fixing holes.

LEGAL NOTES

All specifications in this catalogue, in particular the suggestions for processing and use of our products correspond to our current knowledge state. Despite the greatest possible care, we are not able to guarantee that the non-binding information is without errors.

Further, the installation details shown in this catalogue are theoretical in nature and do not represent real objects. We reserve the right to make technical changes.

The current version, which can either be requested by us or downloaded from www.migua.com applies.

The texts and images are subject to copyright.

MIGUA Fugensysteme GmbH

Dieselstraße 20 42489 Wuelfrath, Germany

 Fon
 +49 2058 774 0

 Fax
 +49 2058 774 48

 Mail
 info@migua.de

 Web
 www.migua.com

Subject to technical changes without notice 09/2024 – EN